TOUGH TILLAGE TOOLS





SINCE

1947

IMPLEMENT PRICE LIST RELEASED January 1, 2025

TABLE OF CONTENTS

OFFSETS

SINCE

94

MODEL NO.		PAGE NO.
Horsepower F	Rating Chart & Basic Int	formation 2
LOF	3-Point	3
D41		4
F41		5
J41		6
F42		7
J42		8
J42 Fold		9
J43		10
J44		11
G2		12

DOUBLE OFFSET TANDEMS

LTF 100 (6' to 12') and Options	3-Point	13
F15B (16'6" to 24') and Options		14
F15 (24', 27', 30') and Options		15
F15 (34'6", 39') and Options		16
F17 (9'3" to 16'6") and Options		17

WATER MANAGEMENT

MODEL NO.		PAGE NO.
Terracing Plow	3-Point	18
Hydraulic Levee Plow	3-Point	19
Manual Levee Plow	3-Point	20
AMCO Rotary Ditcher	3-Point	21
Dominator Ditcher (NEW!)	3-Point	22
Border Plow	3-Point	31
Pivot/Tile Plow	3-Point	32
	-	

HIPPER and TOOL BAR EQUIPMENT

3-Point	23	
3-Point	24	
3-Point	25	
	26	
Miscellaneous Tool Bar and Hipper Equipment		
ard Bundles	28	
3-Point	30	
	3-Point 3-Point Equipment ard Bundles	

GRADER BLADE

3-Point

Z-Blade (NEW!)

AMCO PL Effective January 1, 2025

F.O.B. Yazoo City, Mississippi

29

SPECIFICATIONS AND PRICES SUBJECT TO CHANGE WITHOUT NOTICE



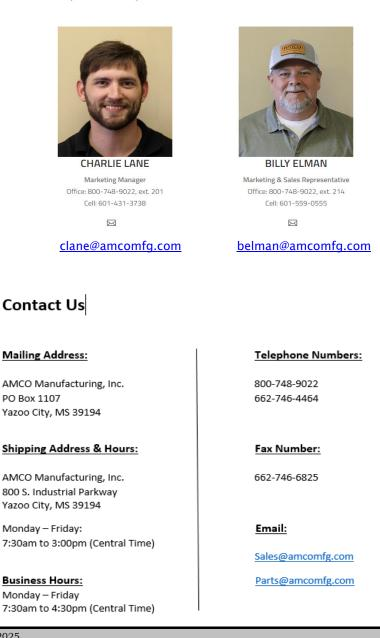
AMCO Manufacturing Company P. O. Box 1107, 800 South Industrial Parkway, Yazoo City, MS 39194 USA (800)748-9022 (662)746-4464 Fax (662)746-6825 www.amcomfg.com

This page has been left blank

Contact Us

Sales Team

Our sales team is committed to working with each customer to determine the best tillage or water management tool for your needs and operation. Please contact us to learn more about AMCO products today!



F.O.B. Yazoo City, Mississippi

SPECIFICATIONS AND PRICES SUBJECT TO CHANGE WITHOUT NOTICE



AMCO PL Effective January 1, 2025

AMCO Manufacturing Company P. O. Box 1107, 800 South Industrial Parkway, Yazoo City, MS 39194 USA (800)748-9022 (662)746-4464 Fax (662)746-6825 www.amcomfg.com www.facebook.com/AMCOManufacturingInc

	AMCO's Letter Chart For Blade Spacing
D	Stands for 9" spacing with $1-1/8$ " square axle
F	Stands for 9"spacing with $1-1/2$ " square axle
J	Stands for 10.5" spacing with $1-1/2$ " square axle
G	Stands for 12.5" spacing with $2-1/4$ " round axle





				ером					
Nodel #	30-50	50-100	100-150	150-200	200-250	250-300	300-350	350-400	400+
Ditcher 540		•							
Ditcher 1000		•	•						
LOF		•							
D41	•	•							
F41		•	•						
J41		•	•						
F42			•	•	•	•			
J42			•	•	•	•			
J43			•	•	•	•			
J44			•	•	•	•			
G2				•	•	•	•	•	•
LTF 100	•	•	•						
F15B				•	•	•			
F15					•	•	•	•	
F17		•	•	•					
TJ3				•	•	•			
LF6 & LJ6			•	•	•				
MLF6 & MLJ6			•	•	•				
Z-Blade		•	•						
Bedding Hipper			•	•	•	•			

AMCO Manufacturing Company



P. O. Box 1107, 800 South Industrial Parkway, Yazoo City, MS 39194 USA (800)748–9022 (662)746–4464 Fax (662)746–6825 www.amcomfg.com

		LIFT OF	FSET HARF	ROWS			
- 5545		M	ODEL "LOF"	Harris			
	9" Spacing (F) series						
		STAND	ARD SPECIFICATIO	NS			
		(Me	trics in Parentheses)				
AXLES:	1–1/2" squ rolled stee	uare, high carbon cold I	GANG ANGLE:	14° to 18° front to rear			
			HITCH:	3-Point - Fits Cat II or Cat III			
BLADES:	24" x 1/4"	(6mm) Cut out with right					
	front and r down 2" le	right rear blades stepped ss	BEARINGS:	Disc gangs feature maintenance-free bearings with three-year warranty; bearings eliminate possibility			
FINISH:	Powder coa	ated		of contamination and need for re-lubrication			
SPACING:	9 Inches		BEARING RISERS:	Standard cast gang risers			
			GANG TUBING:	3" x 5" x 1/4" Wall rectangular tubing			
SCRAPERS:	HD high ca	arbon steel blades on		on gangs			
	1/2" x 1-1	/2" shanks, mounted on					
	2" x 2" x 3	/8" angle iron bars	MAIN FRAME	3" x 4" x 1/4" Wall rectangular			
			TUBING:	tubing on main frame			

SPRING LOADED LEVELING SYSTEM

Model No.	Cutting Width	No. of Discs	No. of Bearings	Approximate Engine HP Required	Approximate Weight Ibs (kg)	Factory List Price
LOF-2024	7'6"	20	8	70	2152 LBS (976)	\$11,290.00
LOF-2224	8'3"	22	8	80	2272 LBS (1030)	12,130.00
LOF-2424	9'0"	24	8	90	2392 LBS (1084)	12,345.00
	24" x 1/4" (6mm) 22" x 1/4"(6mm)) Plain blade		dard	Add 2.0 (0.9)ea. Ded 7.9 (3.6)ea.	-0- Ded ea. 13.00
	22" x 1/4"(6mm)			andard	Ded 6.0 (2.7)ea.	Ded ea. 13.00
AB-01-0003	Feathering Blade		5 5	Add 28 (13)	Add 320.00	
	Shock Absorber b spring steel sl	-			Add 21 (9.5) ea	Add ea. 205.00
AMCO PL Effective	e January 1, 2025				F.O.B.	Yazoo City, Mississippi

SPECIFICATIONS AND PRICES SUBJECT TO CHANGE WITHOUT NOTICE



AMCO Manufacturing Company

P. O. Box 1107, 800 South Industrial Parkway, Yazoo City, MS 39194 USA (800)748-9022 (662)746-4464 Fax (662)746-6825

<u>www.amcomfg.com</u>

HHM	M		MODEI		ROV	VS	
			9'' Sp: <i>(F) se</i>	-			
		STA		ECIFICATION	S		
			(Metrics in Pa	-			
AXLES:	1–1/8" square, high finished steel	carbon cold	GANG AN	GLE:		23° front to rear	
BLADES:		مرانية منام المنابع	TONGUE:		Adjusta	ıble	
DLADES.	22" x 3/16" Plain wi leveling blades	un anninistiing	BEARINGS	S:	Heavy o	duty, 1–1/8" round	
	levening blades		2 Year Warr			easable triple ball type,	
WHEELS:	Two (2) 15" x 6" – 6 9.5Lx15" Tires, 8 ply		On Bearir BEARING	ngs! RISERS:	Fabrica	ted Steel	
SPACING:	9 Inches		TRANSPO	RT FEATURES:	sign are	its, safety chains & a slo e standard equipment. I	-
SCRAPERS:	High carbon steel bl 1/2" x 1–1/2" shank 2" x 2" angle iron ba	s, mounted o			Cutting 3" x 8" Include	ric wiring to the tractor. width plus 6" Cylinder s hose bundle to tractor se holder	
FINISH:	Powder coated						
Model No.	Cutting Width	No. of Discs I	No. of Bearings	Approxima Engine Hl Required (k	P	Approximate Weight Ibs (kg)	Factory List Price
D41-1622	6'0"	16	6	34-54 (25-4	40)	1867 (846)	\$11,130.00
D41-1822	6'9"	18	6	41-61 (30-4	45)	1952 (885)	11,595.00
D41-2022	7'6"	20	6	47-68 (35-5	50)	2102 (953)	12,010.00
D41-2222	8'3"	22	6	61-81 (45-6	50)	2252 (1021)	12,430.00
D41-2422	9'0"	24	8	74-95 (55-7	70)	2402 (1089)	13,360.00
		PTIONAL EQ	<u>UIPMENT</u>				
AB-01-0006	Feathering Blade					Add 28 (12.7)ea.	Add 265.00
	18" x 3/16" Plain					Ded 7.2 (3.2)ea.	Ded 14.00 ea
	18" x 3/16" Cutou 20" x 3/16" Plain				-	Ded 5.6 (2.54)ea. Ded 2 (0.9)ea.	Ded 14.00 <u>ea</u> Ded 13.00 <u>ea</u>
	20" x 3/16" Plain 20" x 3/16" Cutou				-	Ded 2 (0.9) ea. Ded 2.4 (1.08)ea.	Ded 13.00 \underline{ea}
	22" x 3/16" Cutou				-	\underline{Ded} 2.4 (1.06)ea.	Deu 15.00 <u>ea</u>
					5		
AMCO PL Effecti	ve January 1, 2025 SPECIFICA		PRICES SUBJE	ECT TO CHANG			Yazoo City, Mississip
A	nco	P. O. Bo	ox 1107, 800 (800)748-9	022 (662)74 <u>www.an</u>	ial Parkv 6-4464 <u>ncomfg.</u>	vay, Yazoo City, MS 39 Fax (662)746-682	

HH	

WHEEL OFFSET HARROWS

MODEL "F41"



(Metrics in Parentheses)

1–1/2" square, high carbon cold rolled steel	BEARINGS:	Disc gangs feature maintenance-free bearings with three-year warranty; bearings eliminate possibility
22" x 1/4"(6mm) Cutout with back up disc behind right front blade		of contamination and need for re-lubrication
HD high carbon steel blades on 1/2" x 1-1/2" shanks, mounted on 2" x 2" x 3/8" angle iron bars	TRANSPORT FEATURES:	Light kits, safety chains & a slow moving vehicle sign are standard equipment. Including brackets & electric wiring to the tractor.
Adjustable with tongue jack	WHEELS:	Two 15" x 6" – 6 bolt hubs w/ 9.5Lx15" Tires, 8ply
4" x 8" Hyd Cylinder(3000 PSI).	WRENCHES:	One for gang bolts
Includes hose bundle to tractor	WEIGHT:	108 to 134 lbs. (49 to 61kg) per blade
Fabricated steel		288 to 357 lbs. (429 to 531kg) per foot
9 Inches (229mm)	GANG ANGLE:	17° to 23° front and rear
Powder coated	TRANSPORT WIDTH:	Cutting width plus 6" (2mm) plus additional 10" (0.3m) with feathering blades
	rolled steel 22" x 1/4"(6mm) Cutout with back up disc behind right front blade HD high carbon steel blades on 1/2" x $1-1/2$ " shanks, mounted on 2" x 2" x 3/8" angle iron bars Adjustable with tongue jack 4" x 8" Hyd Cylinder(3000 PSI). Includes hose bundle to tractor Fabricated steel 9 Inches (229mm)	rolled steel 22" x 1/4"(6mm) Cutout with back up disc behind right front blade HD high carbon steel blades on TRANSPORT 1/2" x 1-1/2" shanks, mounted on FEATURES : 2" x 2" x 3/8" angle iron bars Adjustable with tongue jack WHEELS : 4" x 8" Hyd Cylinder(3000 PSI). WRENCHES : Includes hose bundle to tractor WEIGHT : Fabricated steel 9 Inches (229mm) GANG ANGLE : Powder coated TRANSPORT

Model No.	Cutting Width	No. of Discs	No. of Bearings	Approximate Engine HP Required (kW)	Approximate Weight Ibs (kg)	Factory List Price
			-			
F41-1822	6'9" (2.06m)	18	6	68-88 (50-65)	2428 (1101)	\$ 15,835.00
F41-2022	7'6" (2.29m)	20	6	75-95 (55-70)	2568 (1164)	16,445.00
F41-2222	8'3" (2.51m)	22	8	81-101 (60-75)	2801 (1270)	18,085.00
F41-2422	9'0" (2.74m)	24	8	88-108 (65-80)	2922 (1332)	18,525.00
F41-2622	9'9" (3.00m)	26	8	95-115 (70-85)	3036 (1377)	19,285.00
F41-2822	10'6" (3.20m)	28	8	101-122 (75-90)	3257 (1477)	19,995.00
AB-01-0002	O Feathering Blade w		EQUIPMENT for rear gang		Add 26 (12)	Add 260.00
	22" x 1/4"(6mm) Pl 24" x 1/4"(6mm) C 24" x 1/4"(6mm) Pl	utout blad	es in lieu of sta	andard	Add 1.9 (0.9)ea. Add 6.9 (3.1)ea. Add 8.6 (3.9)ea.	-0- Add ea. 20.00 Add ea. 20.00
	Shock Absorber bea spring steel sha	-		2"	Add 21 (9.5) ea	Add ea 205.00

AMCO PL Effective January 1, 2025

F.O.B. Yazoo City, Mississippi

LINAHAHA

SPECIFICATIONS AND PRICES SUBJECT TO CHANGE WITHOUT NOTICE



AMCO Manufacturing Company

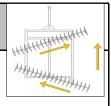
P. O. Box 1107, 800 South Industrial Parkway, Yazoo City, MS 39194 USA (800)748-9022 (662)746-4464 Fax (662)746-6825

www.amcomfg.com

WHAT		
a".	- 雅 -	

WHEEL OFFSET HARROWS

MODEL ''J41''



10-1/2" Spacing (I) series General Purpose STANDARD SPECIFICATIONS (Metrics in Parentheses)

AXLES:	1-1/2" (38mm) square, high carbon cold rolled steel	BEARINGS:	Disc gangs feature maintenance-free bearings with three-year warranty; bearings eliminate possibility
BLADES:	24" x 1/4"(6mm) Cutout with back up disc behind right front blade		of contamination and need for re-lubrication
SCRAPERS:	HD high carbon steel blades on 1/2" x 1-1/2" shanks, mounted on 2" x 2" x 3/8" angle iron bars	TRANSPORT FEATURES:	Light kits, safety chains & a slow moving vehicle sign are standard equipment. Including brackets & electric wiring to the tractor.
TONGUE:	Adjustable with tongue jack	WHEELS:	Two 15" x 6"–6 bolt hubs w/ 9.5Lx15" Tires, 8ply
HYDRAULIC	4" x 8" Hyd Cylinder(3000 PSI).	WRENCHES:	One for gang bolts
CYLINDERS:	Includes hose bundle to tractor	WEIGHT:	124 to 155 lbs. (56 to 70kg) per blade
BEARING RISERS:	Fabricated steel		287 to 354 lbs. (427 to 527kg) per foot
SPACING:	10-1/2 Inches (267mm)	GANG ANGLE:	17° to 23° front and rear
FINISH:	Powder coated	TRANSPORT	Cutting width plus 6" (0.15m) plus
		WIDTH:	additional 10" (0.3m) with feathering blades

Model No.	Cutting Width	No. of Discs	No. of Bearings	Approximate Engine HP Required (kW)	Approximate Weight Ibs (kg)	Factory List Price
J41-1624	7'0" (2.13m)	16	6	68-88 (50-65)	2592 (1176)	\$17,420.00
J41-1824	7'10" (2.39m)	18	6	74-95 (55-70)	2739 (1242)	18,145.00
J41-2024	8'8" (2.64m)	20	6	81-101 (60-75)	2905 (1317)	19,090.00
J41-2224	9'6" (2.90m)	22	8	88-108 (65-80)	3154 (1430)	20,935.00
J41-2424	10'4" (3.15m)	24	8	95-115 (70-85)	3345 (1517)	21,880.00
	0	PTIONAL I	EQUIPMENT			
AB-01-0003	Feathering Blade w	ith scraper	r for rear gang		Add 28 (13)	Add 320.00
	22" x 1/4"(6mm) P	lain blades	in lieu of stan	dard	Ded 7.9 (3.6)ea.	Ded ea. 13.00
	22" x 1/4"(6mm) C	utout blad	es in lieu of sta	andard	Ded 6.0 (2.7)ea.	Ded ea. 13.00
	24" x 1/4"(6mm) P	lain blades	in lieu of stan	Add 2.0 (0.9)ea.	Add ea. 0	
	Shock Absorber be	aring riser	with $1-1/4" x$			
	spring steel sha	ınk – Add ı	per bearing		Add 21 (9.5) ea	Add ea 205.00
AMCO PL Effective						Vazao City Mississippi

AMCO PL Effective January 1, 2025

F.O.B. Yazoo City, Mississippi

SPECIFICATIONS AND PRICES SUBJECT TO CHANGE WITHOUT NOTICE



AMCO Manufacturing Company P. O. Box 1107, 800 South Industrial Parkway, Yazoo City, MS 39194 USA (800)748-9022 (662)746-4464 Fax (662)746-6825

www.amcomfg.com

28	V	VHEE	L OFF	SET HA	RRO	WS			
		MODI	EL ''F4	2" (HEAV	Y DU	TY)	HHHH		
.				" Spacing		/	1+++++++++++++++++++++++++++++++++++++		
	(F) series								
Primary Tillage									
STANDARD SPECIFICATIONS									
				s in Parenthese					
AXLES:	1–1/2" square, high ca	arbon cold		BEARINGS:	Disc gan	gs feature mainter	nance-free bearings with		
	rolled steel						ngs eliminate possibility		
BLADES:	24" x 1/4"(6mm) Plain	with			of contai	nination and need	for re-lubrication		
	diminishing leveling b	lades. Back		SPACING:	9 Inches	(229mm)			
	up disc behind right fr	ont blade		WHEELS:	Dual 15"	x 8" – 6 bolt hubs	s w/ 9.5Lx15" Tires, 8ply		
SCRAPERS:	Includes 3/16" x 6½" x	k 8", high-ca	rbon steel	(44 & 48 blade)	* Dual 15"	x 10" - 8 bolt hul	bs w/ 11Lx15" Tires, 8ply		
	replaceable adjustable	-				97 lbs. (74 to 89 k			
	on bars of 2½" x 2½" s	-					53 to 781kg. per meter)		
	are attached to the 21	-				-	- ·		
			Carris		-		a slow moving vehicle		
	with heavy-duty u-bol			FEATURES:	-		ent. Including brackets		
TONGUE:	Adjustable, 88-1/2"(2	-				wiring to the trac			
	with tongue jack and b		evis	TRANSPORT	-	vidth plus 12" (0.3	-		
GANG ANGLI				WIDTH:			feathering blades		
BEARING RIS	, ,	" high		HYDRAULIC			control on 50" (1.27m) main		
WRENCHES:	2 for gang bolts	2 for gang bolts CYLINDERS : frame, 4" x 16" x2" on 86" (2.18m) main frame							
FINISH:	Powder coated				•	,	ose bundle to tractor		
				Approxi		Approxima			
Model No.	Cutting	No. of	No. of	Engine		Weight	List		
	Width	Discs	Bearings	Required	(KW)	lbs (kg)) Price		
F42-2224			27m) MAIN			41.46 (100)			
	(- /	22	8	95-122 (7		4146 (188			
F42-2424		24	8	108-142 (8		4290 (194			
F42-2824		28	8	122-162 (9		4785 (217			
E43 3334	1200"(2000)		10	135-190 (1	00 - 140)	5223 (236	9 3777500		
F42-3224	12'0" (3.66m)	-	10m) MAAINI	EDAME			5) 52,775.00		
		<u>86" (2.</u>	18m) MAIN			C424 (201			
F42B-322	4 12'0" (3.66m)	86" (2. 32	10	149-203 (1		6424 (291	3) 38,367.00		
F42B-322 F42B-362	4 12'0" (3.66m) 4 13'6" (4.11m)	86" (2. 32 36	10 12	149-203 (1 162-216 (1	20-159)	6708 (304)	3) 38,367.00 2) 40,450.00		
F42B-322 F42B-362 F42B-402	4 12'0" (3.66m) 4 13'6" (4.11m) 4 15'0" (4.57m)	86" (2. 32 36 40	10 12 12	149–203 (1 162–216 (1) 182–236 (1)	20–159) 34–173)	6708 (304) 7008 (317)	3) 38,367.00 2) 40,450.00 8) 42,477.00		
F42B-322 F42B-362 F42B-402 F42B-442	4 12'0" (3.66m) 4 13'6" (4.11m) 4 15'0" (4.57m) 4* 16'6" (5.03m)	86" (2. 32 36 40 44	10 12 12 14	149-203 (1 162-216 (1) 182-236 (1) 203-257 (1)	20–159) 34–173) 50–189)	6708 (304) 7008 (317) 8057 (365)	3) 38,367.00 2) 40,450.00 8) 42,477.00 4) 47,780.00		
F42B-322 F42B-362 F42B-402	4 12'0" (3.66m) 4 13'6" (4.11m) 4 15'0" (4.57m) 4* 16'6" (5.03m) 4* 18'0 (5.30m)	86" (2. 32 36 40 44 48	10 12 12 14 16	149-203 (1 162-216 (1) 182-236 (1) 203-257 (1 216-270 (1)	20-159) 34-173) 50-189) 59-200)	6708 (304) 7008 (317)	3) 38,367.00 2) 40,450.00 8) 42,477.00 4) 47,780.00		
F42B-322 F42B-362 F42B-402 F42B-442	4 12'0" (3.66m) 4 13'6" (4.11m) 4 15'0" (4.57m) 4* 16'6" (5.03m) 4* 18'0 (5.30m) *Equipped with a	86" (2. 32 36 40 44 48 uxiliary fram	10 12 12 14 16 nes and clam	149-203 (1 162-216 (1) 182-236 (1) 203-257 (1) 216-270 (1) ps and 8 hole hul	20–159) 34–173) 50–189) 59–200) 5 with	6708 (304) 7008 (317) 8057 (365)	3) 38,367.00 2) 40,450.00 8) 42,477.00 4) 47,780.00		
F42B-322 F42B-362 F42B-402 F42B-442	4 12'0" (3.66m) 4 13'6" (4.11m) 4 15'0" (4.57m) 4* 16'6" (5.03m) 4* 18'0 (5.30m)	86" (2. 32 36 40 44 48 uxiliary fram	10 12 12 14 16 nes and clam	149-203 (1 162-216 (1) 182-236 (1) 203-257 (1) 216-270 (1) ps and 8 hole hul	20–159) 34–173) 50–189) 59–200) 5 with	6708 (304) 7008 (317) 8057 (365)	3) 38,367.00 2) 40,450.00 8) 42,477.00 4) 47,780.00		
F42B-322 F42B-362 F42B-402 F42B-442	4 12'0" (3.66m) 4 13'6" (4.11m) 4 15'0" (4.57m) 4* 16'6" (5.03m) 4* 18'0 (5.30m) *Equipped with a	86" (2. 32 36 40 44 48 uxiliary fram 15" x 10" wh	10 12 12 14 16 nes and clam neel in lieu of	149-203 (1 162-216 (1 182-236 (1 203-257 (1 216-270 (1 ps and 8 hole hul standard 6 hole	20–159) 34–173) 50–189) 59–200) 5 with	6708 (304) 7008 (317) 8057 (365)	3) 38,367.00 2) 40,450.00 8) 42,477.00 4) 47,780.00		
F42B-322 F42B-362 F42B-402 F42B-442 F42B-442	 4 12'0" (3.66m) 4 13'6" (4.11m) 4 15'0" (4.57m) 4* 16'6" (5.03m) 4* 18'0 (5.30m) *Equipped with a 11Lx15" tires on 1 	86" (2. 32 36 40 44 48 uxiliary fram 15" x 10" wh OPTIC	10 12 12 14 16 nes and clam neel in lieu of DNAL EQUIP	149-203 (1 162-216 (1 182-236 (1 203-257 (1 216-270 (1) ps and 8 hole hul standard 6 hole	20–159) 34–173) 50–189) 59–200) 5 with	6708 (304) 7008 (317) 8057 (365) 8341 (378)	3) 38,367.00 2) 40,450.00 8) 42,477.00 4) 47,780.00 3) 50,425.00		
F42B-322 F42B-362 F42B-402 F42B-442	 4 12'0" (3.66m) 4 13'6" (4.11m) 4 15'0" (4.57m) 4* 16'6" (5.03m) 4* 18'0 (5.30m) *Equipped with a 11Lx15" tires on 1 	86" (2. 32 36 40 44 48 uxiliary fram 15" x 10" wh OPTIC	10 12 12 14 16 nes and clam neel in lieu of DNAL EQUIP	149-203 (1 162-216 (1 182-236 (1 203-257 (1 216-270 (1) ps and 8 hole hul standard 6 hole	20–159) 34–173) 50–189) 59–200) 5 with	6708 (304) 7008 (317) 8057 (365)	3) 38,367.00 2) 40,450.00 8) 42,477.00 4) 47,780.00		
F42B-322 F42B-362 F42B-402 F42B-442 F42B-442	 4 12'0" (3.66m) 4 13'6" (4.11m) 4 15'0" (4.57m) 4* 16'6" (5.03m) 4* 18'0 (5.30m) *Equipped with a 11Lx15" tires on 7 	86" (2. 32 36 40 44 48 uxiliary fram 15" x 10" wh OPTIC with scraper	10 12 12 14 16 nes and clam neel in lieu of DNAL EQUIP for rear gan	149-203 (1 162-216 (1) 182-236 (1) 203-257 (1) 216-270 (1) ps and 8 hole hul standard 6 hole MENT g	20–159) 34–173) 50–189) 59–200) 5 with	6708 (304) 7008 (317) 8057 (365) 8341 (378) Add 28 (13)	3) 38,367.00 2) 40,450.00 8) 42,477.00 4) 47,780.00 3) 50,425.00 Add 320.00		
F42B-322 F42B-362 F42B-402 F42B-442 F42B-442	 4 12'0" (3.66m) 4 13'6" (4.11m) 4 15'0" (4.57m) 4* 16'6" (5.03m) 4* 18'0 (5.30m) *Equipped with a 11Lx15" tires on a Feathering Blade w 24"x1/4"(6mm) C 	86" (2. 32 36 40 44 48 uxiliary fram 15" x 10" wh OPTIC with scraper utout blades	10 12 12 14 16 nes and clam eel in lieu of DNAL EQUIP for rear gan	149-203 (1 162-216 (1) 182-236 (1) 203-257 (1) 216-270 (1) ps and 8 hole hul standard 6 hole MENT g andard	20–159) 34–173) 50–189) 59–200) 5 with	6708 (304) 7008 (317) 8057 (365) 8341 (378) Add 28 (13) Ded 2.0 (0.9)e	3) 38,367.00 2) 40,450.00 8) 42,477.00 4) 47,780.00 3) 50,425.00 Add 320.00 a0-		
F42B-322 F42B-362 F42B-402 F42B-442 F42B-442	 4 12'0" (3.66m) 4 13'6" (4.11m) 4 15'0" (4.57m) 4* 16'6" (5.03m) 4* 18'0 (5.30m) *Equipped with a 11Lx15" tires on 1 Feathering Blade of 24"x1/4"(6mm) C 26"x1/4"(6mm) P 	86" (2. 32 36 40 44 48 uxiliary fram 15" x 10" wh OPTIC with scraper utout blades ain blades i	10 12 12 14 16 nes and clam neel in lieu of DNAL EOUIP for rear gan s in lieu of st n lieu of stan	149-203 (1 162-216 (1) 182-236 (1) 203-257 (1) 216-270 (1) ps and 8 hole hull standard 6 hole MENT g andard dard	20–159) 34–173) 50–189) 59–200) 5 with	6708 (304) 7008 (317) 8057 (365) 8341 (378) Add 28 (13)	3) 38,367.00 2) 40,450.00 8) 42,477.00 4) 47,780.00 3) 50,425.00 Add 320.00 a0- ea. Add ea. 26.00		
F42B-322 F42B-362 F42B-402 F42B-442 F42B-442	 4 12'0" (3.66m) 4 13'6" (4.11m) 4 15'0" (4.57m) 4* 16'6" (5.03m) 4* 18'0 (5.30m) *Equipped with a 11Lx15" tires on Feathering Blade of 24"x1/4"(6mm) C 26"x1/4"(6mm) C 	86" (2. 32 36 40 44 48 uxiliary fram 15" x 10" wh OPTIC with scraper utout blades ain blades i utout blades	10 12 12 14 16 nes and clam neel in lieu of DNAL EQUIP for rear gan s in lieu of st n lieu of st s in lieu of st s in lieu of st	149-203 (1 162-216 (1) 182-236 (1) 203-257 (1) 216-270 (1) ps and 8 hole hul standard 6 hole MENT g andard dard andard	20–159) 34–173) 50–189) 59–200) 5 with	6708 (304) 7008 (317) 8057 (365) 8341 (378) Add 28 (13) Ded 2.0 (0.9)e	3) 38,367.00 2) 40,450.00 8) 42,477.00 4) 47,780.00 3) 50,425.00 Add 320.00 ra0- ea. Add ea. 26.00		
F42B-322 F42B-362 F42B-402 F42B-442 F42B-442	 4 12'0" (3.66m) 4 13'6" (4.11m) 4 15'0" (4.57m) 4* 16'6" (5.03m) 4* 18'0 (5.30m) *Equipped with a 11Lx15" tires on 1 Feathering Blade of 24"x1/4"(6mm) C 26"x1/4"(6mm) P 	86" (2. 32 36 40 44 48 uxiliary fram 15" x 10" wh OPTIC with scraper utout blades ain blades i utout blades	10 12 12 14 16 nes and clam neel in lieu of DNAL EQUIP for rear gan s in lieu of st n lieu of st s in lieu of st s in lieu of st	149-203 (1 162-216 (1) 182-236 (1) 203-257 (1) 216-270 (1) ps and 8 hole hul standard 6 hole MENT g andard dard andard	20–159) 34–173) 50–189) 59–200) 5 with	6708 (304 7008 (317 8057 (365 8341 (378 Add 28 (13) Ded 2.0 (0.9)e Add 5.8 (2.6)	3) 38,367.00 2) 40,450.00 8) 42,477.00 4) 47,780.00 3) 50,425.00 Add 320.00 ra0- ea. Add ea. 26.00		
F42B-322 F42B-362 F42B-402 F42B-442 F42B-442	 4 12'0" (3.66m) 4 13'6" (4.11m) 4 15'0" (4.57m) 4* 16'6" (5.03m) 4* 18'0 (5.30m) *Equipped with a 11Lx15" tires on Feathering Blade of 24"x1/4"(6mm) C 26"x1/4"(6mm) C 	86" (2. 32 36 40 44 48 uxiliary fram 15" x 10" wh OPTIC with scraper utout blades iain blades i utout blades earing riser	10 12 12 14 16 nes and clam neel in lieu of DNAL EQUIP for rear gan for rear gan s in lieu of stan s in lieu of stan s in lieu of stan s in lieu of stan	149-203 (1 162-216 (1) 182-236 (1) 203-257 (1) 216-270 (1) ps and 8 hole hul standard 6 hole MENT g andard dard andard	20–159) 34–173) 50–189) 59–200) 5 with	6708 (304 7008 (317 8057 (365 8341 (378 Add 28 (13) Ded 2.0 (0.9)e Add 5.8 (2.6)	3) 38,367.00 2) 40,450.00 8) 42,477.00 4) 47,780.00 3) 50,425.00 Add 320.00 a0- ea. Add ea. 26.00 ea. Add ea. 26.00		

SPECIFICATIONS AND PRICES SUBJECT TO CHANGE WITHOUT NOTICE



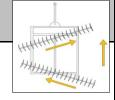
AMCO Manufacturing Company

P. O. Box 1107, 800 South Industrial Parkway, Yazoo City, MS 39194 USA (800)748-9022 (662)746-4464 Fax (662)746-6825

<u>www.amcomfg.com</u>

	R.	
	W	

WHEEL OFFSET HARROWS MODEL "J42" (HEAVY DUTY)



10-1/2" Spacing (J) series Primary Tillage STANDARD SPECIFICATIONS (Metrics in Parentheses)

	(
AXLES:	1-1/2" square, high carbon cold	BEARINGS:	Disc gangs feature maintenance-free bearings with
	rolled steel		three-year warranty; bearings eliminate possibility
BLADES:	24" x 1/4"(6mm) Plain with		of contamination and need for re-lubrication
	diminishing leveling blades. Back	BEARING RISERS:	Fabricated steel, 16-3/4" high
	up disc behind right front blade	WHEELS:	Dual 15" x 8" - 6 bolt hubs w/ 9.5Lx15" Tires, 8ply
SCRAPERS:	Includes 3/16" x 6½" x 8", high-carbon steel	*	Dual 15" x 10" - 8 bolt hubs w/ 11Lx15" Tires, 8ply
	replaceable adjustable scraper blades mounted	TRANSPORT	Light kits, safety chains & a slow moving vehicle
	on bars of $2\%'' \times 2\%''$ square tubing. The scrape	FEATURES:	sign are standard equipment. Including brackets
	are attached to the $2\frac{1}{2}$ " x $\frac{1}{2}$ " thick arms		& electric wiring to the tractor.
	with heavy-duty u-bolts.	WEIGHT:	179 to 208 lbs. (81 to 94 kg)per blade
TONGUE:	Adjustable, 88-1/2"(2.25m)long		422 to 480 lbs. per foot (628 to 714kg. per meter)
	with tongue jack and base hitch clevis	TRANSPORT	Cutting width plus 12" (0.30m) plus
GANG ANGLE	: 17° to 25° front to rear	WIDTH:	additional 12"(0.30m) with feathering blades
WRENCHES:	2 for gang bolts	HYDRAULIC	4" x 8" x 1-1/2" with stroke control on 50" (1.27m)
SPACING:	10-1/2 Inches (267mm)	CYLINDERS:	main frame, 4" x 16" x 2" on 86"(2.18m) main frame
FINISH:	Powder coated		(each 3000PSI). Includes hoses to tractor

Model No.	Cutting	No. of	Approximate lo. of No. of Engine HP		Approximate Weight	Factory List
	Width	Discs	Bearings	Required (kW)	lbs (kg)	Price
		-	50"(1.27m) I	MAIN FRAME		
J42-2024	8'8"(2.64m)	20	6	101-128 (75-95)	3937 (1785)	\$26,090.00
J42-2424	10'4"(3.15m)	24	8	122-162 (90-120)	4614 (2092)	29,210.00
J42-2824	12'0"(3.66m)	28	10	135-176 (100-130)	5037 (2284)	31,895.00
		<u>8</u>	36" (2.18m)	<u>MAIN FRAME</u>		
J42B-2824	12'0"(3.66m)	28	10	149-189 (110-139)	6063 (2750)	37,100.00
J42B-3224	13'8"(4.17m)	32	12	169-203 (125-150)	6558 (2974)	39,790.00
J42B-3624	15'4"(4.67m)	36	12	189-236 (139-174)	6910 (3134)	41,435.00
J42B-4024*	17'0"(5.18m)	40	12	216-257 (159-189)	7803 (3539)	45,820.00
J42B-4424*	18'8"(5.69m)	44	16	236-277 (174-204)	8389 (3805)	49,710.00
J42B-4824*	20'6"(6.25m)	48	16	257-297 (189-218)	8741 (3964)	51,410.00
	*Equipped with au:	xiliary fran	nes and clamp	s and 8 hole hub with		
	11Lx15" tires on 15	5" x 10" wł	neel in lieu of	standard 6 hole hub		
		<u>OPTIC</u>	DNAL EQUIPM	<u>IENT</u>		
AB-01-0005	Feathering Blade w	ith scraper	for rear gang		Add 28 (13)	Add 320.00
	24"x1/4"(6mm) Cu	tout blade	s in lieu of sta	ndard	Ded 2.0 (0.9)ea.	-0-
	26"x1/4"(6mm) Pla	in blades i	n lieu of stand	lard	Add 5.8 (2.6)ea.	Add ea. 26.00
	26"x1/4"(6mm) Cu	tout blade	s in lieu of sta	Add 3.8 (1.7)ea.	Add ea. 26.00	
	Shock Absorber bea	aring riser	with 1-1/4" x	2-1/2"		
	spring steel sha	nk – Add p	oer bearing		Add 21 (9.5) ea	Add ea. 215.00

AMCO PL Effective January 1, 2025

F.O.B. Yazoo City, Mississippi

SPECIFICATIONS AND PRICES SUBJECT TO CHANGE WITHOUT NOTICE



AMCO Manufacturing Company

P. O. Box 1107, 800 South Industrial Parkway, Yazoo City, MS 39194 USA (800)748-9022 (662)746-4464 Fax (662)746-6825

www.amcomfg.com

		WHE	EL OF	FS	ET HA	RRO	WS		
	JAHAN .	MOI	DEL "L	421	B" (FOL	DIN	<u></u>		
	0				Spacing		J		HAHAAAA
			10		eries				HANNAH HAN
				mary	/ Tillage				
					ECIFICATIO				
	1 1 (2)		• • • •		n Parentheses		C .		C 1 · · · · · · · · · ·
AXLES:	1–1/2" square, ł rolled steel	high carbon cold	1	l	BEARINGS:		5 5		e-free bearings with liminate possibility
BLADES:	24" x 1/4"(6mm) Plain with					ntamination a		
DE (DE).	diminishing leve	,	k	1	BEARING RISER		cated steel, 16		e hubileation
	up disc behind r	-			WHEELS:	-		-	1Lx15" Tires, 8ply
SCRAPERS:	Includes 3/16" >	-	-carbon steel	l					
	replaceable adju	ustable scraper	blades mour	nted ⁻	FRANSPORT	Light	kits, safety ch	nains & a slov	v moving vehicle
	on bars of 2½" x	2½" square tul	oing. The scr	apeil	FEATURES:	-			cluding brackets
	are attached to	-	-			-	ctric wiring to		
	with heavy-duty	vu-bolts.		۱	WEIGHT:	179 to	o 208 lbs. (81 to	94 kg)per bla	de
TONGUE:	Adjustable, 88	3–1/2"(2.25m)lo	ng			422 to	o 480 lbs. per fo	ot (628 to 714	kg. per meter)
		ack and base hit	ch clevis	-	TRANSPORT				
	E: 17° to 25° fr			١	WIDTH:		hen folded up		
WRENCHES:	2 for gang bo				HYDRAULIC				e mail frame, and
SPACING:	10–1/2 Inches			(CYLINDERS:		24" Hydraulic C		-
FINISH:	Powder coated		_		A	,	3000PSI). Inc		
Mo	odel No.	Cutting N	o of No	. of	Approxii Engine			xi mate ight	Factory List
		_		rings	-		lbs		Price
				_			0450		
J42B-4424 J42B-4424		18'8" (5.49m) 18'8" (5.49m)		6	236-277 (17			(4286)	\$51,570.00 58,160.00
	CS-FLEX-FOLD	18'8" (5.49m)		6	236-277 (17			(4286)	61,570.00
J42B-4424		18'8" (5.49m)		6	236-277 (17			(4286)	58,160.00
	S-FLEX-FOLD	18'8" (5.49m)		6	236-277 (17		9450	(4286)	61,570.00
J42B-4424	4S-FOLD	18'8" (5.49m)	44 1	6	236-277 (17	76–207)	9450	(4286)	58,160.00
1420 4426	5C-FLEX-FOLD	1.8'8" (5.40m)	4.4 1	6	226 277 /1	76 207)	0450	(1296)	62 220 00
J42B-4426		18'8" (5.49m) 18'8" (5.49m)		6	236-277 (17		9450	(4286) (4286)	62,220.00 58,795.00
-	SCS-FLEX-FOLD	18'8" (5.49m)		6	236-277 (17		9450	(4286)	62,220.00
J42B-4426		18'8" (5.49m)		6	236-277 (17		9450	(4286)	58,795.00
J42B-4426	5S-FLEX-FOLD	18'8" (5.49m)	44 1	6	236-277 (17	76-207)	9450	(4286)	62,220.00
J42B-4426	5S-FOLD	18'8" (5.49m)	44 1	6	236-277 (17	76–207)	9450	(4286)	58,795.00
		20'6" (6.25m)	10 1	6	257-300 (19	ארר רו	10100	(4501)	\$62,780,00
J42B-4824		20'6" (6.25m) 20'6" (6.25m)		6	257-300 (19		10100		\$62,780.00 59,375.00
-	+C-FOLD 4CS-FLEX-FOLD	20'6" (6.25m)		6	257-300 (19		10100		62,780.00
J42B-4824		20'6" (6.25m)		6	257-300 (19		10100		59,375.00
	S-FLEX-FOLD	20'6" (6.25m)		6	257-300 (19		10100		62,780.00
J42B-4824	4S-FOLD	20'6" (6.25m)	48 1	6	257-300 (19	92-224)	10100	(4581)	59,375.00
		20/6" (6.25)	4.0	6		12 224	10100	(45.91)	62 500 00
-		20'6" (6.25m)		6	257-300 (19		10100		63,590.00 60,155.00
J42B-4826	5CS-FLEX-FOLD	20'6" (6.25m) 20'6" (6.25m)		6	257-300 (19		10100		63,590.00
J42B-4020		200 (0.25m)		6	257-300 (19	-		(4581)	60 155 00



J42B-4826CS-FOLD

J42B-4826S-FOLD

J42B-4826S-FLEX-FOLD

20'6" (6.25m) 48

20'6" (6.25m) 48

20'6" (6.25m) 48

AMCO Manufacturing Company P. O. Box 1107, 800 South Industrial Parkway, Yazoo City, MS 39194 USA

257-300 (192-224)

257-300 (192-224)

257-300 (192-224)

(800)748-9022 (662)746-4464 Fax (662)746-6825

10100 (4581)

10100 (4581)

10100 (4581)

60,155.00 63,590.00

60,155.00

www.amcomfg.com

www.facebook.com/AMCOManufacturingInc

16

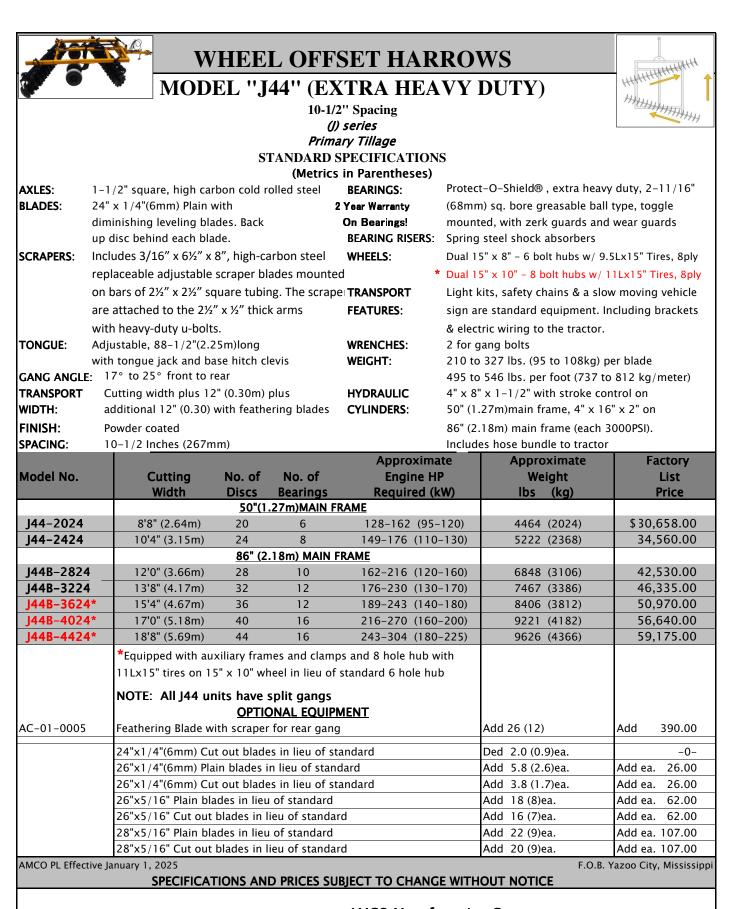
16

16

6					SET HAI			
		MOD	EL "J	10-1/ U	XTRA HE 2'' Spacing) series	AVY	DUTY)	+++++++++++++++++++++++++++++++++++++++
			S	FANDARD	<i>ary Tillage</i> SPECIFICATIO			
AXLES:	1–1/2" squa	are. high car	bon cold r	-	s in Parentheses BEARINGS:	-	-O-Shield® , extra heav	/y duty, 2-11/16"
BLADES:	24" x 1/4"(6 diminishing up disc beh	5mm) Plain v leveling bla	vith Ides. Back		(68mm mount	n) sq. bore greasable bal ed, with zerk guards an steel shock absorber	l type, toggle	
SCRAPERS:	Includes 3/2	-		arbon steel	WHEELS:		5" x 8" – 6 bolt hubs w/ 9	.5Lx15" Tires, 8ply
	-			ades mounte	ed		5" x 10" – 8 bolt hubs w/	
	on bars of 2	2½" x 2½" so	quare tubir	ng. The scrap	e TRANSPORT	Light k	its, safety chains & a slo	w moving vehicle
	are attache	d to the 2½	" x ½" thicl	k arms	FEATURES:	sign ar	e standard equipment.	ncluding brackets
	with heavy-	duty u-bolt	s.			& elect	ric wiring to the tractor.	
TONGUE:	Adjustable,		-		WRENCHES:	-	ang bolts	
	with tongue			evis	WEIGHT:		231 lbs. (93 to 105 kg)	-
GANG ANGLE	: 17° to 25	5° front to r	ear				533lbs. per foot(719 to	_
FINISH:	Powder co				HYDRAULIC		x 1-1/2" with stroke co	
	-	idth plus 12		6	CYLINDERS:		27m) main frame, 4" x 16	
WIDTH: SPACING:	-	tional 12 (0 1ches (267m		i feathering b	lades		rame (each 3000 PSI). In to tractor.	ciudes nose
SI ACING.	10 1/2 11		,,,,,,,,,,,,,,,,,,,,,,,,,,,,,,,,,,,,,,,		Approxin		Approximate	Factory
Model No.		Cutting	No. of	No. of	Engine		Weight	List
		Width	Discs	Bearings	Required	(kW)	lbs (kg)	Price
142 2024				27m) MAIN		- 100		¢ > 0 7 0 0 0 0
J43-2024		3"(2.64m)	20	<u> </u>	115-135 (85		4303 (1951)	\$29,700.00
J43-2424 J43-2824		4"(3.15m) 0"(3.66m)	24 28	10	122-162 (90	-	5036 (2284) 5617 (2547)	33,595.00 36,590.00
JHJ 2024	12	0 (5.0011)	-	18m) MAIN	,	0 1 + 0)	5017 (2547)	30,330.00
J43B-2824	12'	0"(3.66m)	28	10	162-203 (12	0-150)	6616 (3000)	\$41,480.00
J43B-3224	13'	8"(4.17m)	32	12	176-230 (13	0-170)	7213 (3271)	44,100.00
J43B-3624	* 15'4	4"(4.67m)	36	12	189-243 (14	40-180)	8074 (3662)	49,125.00
J43B-4024		0"(5.18m)	40	12	216-270 (16		8533 (3870)	51,206.00
J43B-4424		8"(5.69m)	44	16	243-304 (18	,	9283 (4210)	56,585.00
		-	-		ps and 8 hole hub standard 6 hole h			
AB-01-0005	Feather	ring Blade w		DNAL EQUIP			Add 28 (13)	Add 320.00
	24"v1/	4"(6mm) Cu	tout blade	s in lieu of st	andard		Ded 2.0 (0.9)ea.	-0-
				n lieu of stan			Add 5.8 (2.6)ea.	Add ea. 26.00
				s in lieu of st			Add 3.8 (1.7)ea.	Add ea. 26.00
AMCO PL Effect								Yazoo City, Mississipp



AMCO Manufacturing, Inc. P. O. Box 1107, 800 South Industrial Parkway, Yazoo City, MS 39194 USA (800)748–9022 (662)746–4464 Fax (662)746–6825 www.amcomfg.com





AMCO Manufacturing Company P. O. Box 1107, 800 South Industrial Parkway, Yazoo City, MS 39194 USA (800)748-9022 (662)746-4464 Fax (662)746-6825

-9022 (662)746-4464 Fax (662)746-6 www.amcomfg.com

PROTEST		WHF	EEL O	FFSET H	IARROV			9 1		
				DDEL "G		<u> </u>				
Dillero	/			2-1/2" Spacing		-				
\sim	(G) series									
	Heavy Primary Tillage									
	STANDARD SPECIFICATIONS									
			(Meti	rics in Parenthe	eses)					
AXLES:	2-1/4" (57mr	n) round, h	igh carbon	Protect-O-	Shield®, 2-3/4" bore	greaseabl	e ball			
	cold finished	steel		2 Year Warranty	type, toggl	e mounted, with wea	r and zerk	guards		
BLADES:	32" x 3/8" (10	0mm) Cut o	out with	On Bearings!						
	14"x3/16" (4.	8mm) back	up blades	TRANSPORT	-	safety chains & a slov	-			
				FEATURES:	-	andard equipment. In	cluding br	ackets		
SCRAPERS:	Extra heavy d	-	ard type			viring to the tractor.				
	with 5/8" x 3'			WRENCH:	One for ga	5				
TONGUE:	Adjustable, 92	5	5	WEIGHT:		os (172–228 kg) per l				
	jack and base	hitch clevi	S		975 lbs pe	r foot(1128–1451 kg	per meter)			
GANG ANGLE:	20° to 27° fr	ont and ros	ar.	TRANSPORT	Cutting wi	dth plus 12 inchas				
WHEELS:	Dual 15" x 10"				Cutting wi	dth plus 12 inches				
WITEELS.	with 12.5Lx1									
BEARING RISER		-	piy	HYDRAULIC	5" x 16" x	2_1/2" Hvd Cylinder				
SPACING:	S: Fabricated steel HYDRAULIC 5" x 16" x 2-1/2" Hyd. Cylinder 12-1/2" (318MM) CYLINDERS: w/special clevis and hose bundle to tractor,									
FINISH:	Powder coate			CTENTDENS.	-	iose holder		,		
	Towder coates	<u>u</u>		Crawler	Rubber Tired					
				Approximate		Approximate	E E	actory		
Model No.	Cutting	No. of	No. of	Engine HP	Engine HP	Weight		List		
	Width	Discs	Bearings	Required	Required	lbs (kg)		Price		
			TAPERED	<u>GANGS</u>			L			
G2-2032	10'4"(3.15M)	20	8	135-162	202-243	10179 (4617)	\$ 67,	760.00		
G2-2432	12'4"(3.76M)	24	12	149-176	216-264	11767 (5337)	//,	725.00		
G2-2832	1 4 4 4 (4 7 7 14)	28	12	162-203	242 204	12509 (5672)	02	240.00		
<u>42-2032</u>	14'4"(4.37M)	20	12	102-205	243-304	12508 (5673)	02,	240.00		
G2-3232	16'4"(4.98M)	32	16	189-236	284-365	14113 (6401)	92	315.00		
	10 + (+.500)	52	10	105 250	204 303		52,	515.00		
G2-3632	18'4"(5.59M)	36	16	216-270	324-405	14821 (6722)	97,	185.00		
	. ,						,			
		C	PTIONAL EC	QUIPMENT						
JA-01-0026	Feathering Blade					Add 110 (50.0)	Add	558.00		
	32"x3/8" (10mn	n) Plain bla	des in lieu of	standard		Add 35 (16)ea.		-0-		
	36"x1/2" (10mn	n) Cut out k	plades in lieu	of standard		Add 50 (22)ea.	Add ea.	264.00		
AMCO PL Effective							3. Yazoo City	, Mississippi		
	SPECI	ICATIONS	S AND PRICE	S SUBJECT TO	CHANGE WITHO					



AMCO Manufacturing Company P. O. Box 1107, 800 South Industrial Parkway, Yazoo City, MS 39194 USA

(800)748-9022 (662)746-4464 Fax (662)746-6825 www.amcomfg.com

			MODEI 9' (/ Prim STANDARD	」 ''LTF ' Spacing F) series hary Tillage	5 100''	<u>r SE I</u>	H	
AXLES: BLADES:	18" x 1/4"	1–1/2" square, high–carbon cold rolled steel 18" x 1/4" Cut out blades on small frame 22" x 1/4" Cut out blades on large frame High–carbon replaceable blades on heavy duty shanks, mounted with grade 5 bolts on high–grade angle iron bars			RINGS:	Disc gangs feature i three-year warranty of contamination ar Spring steel shocl	r; bearing nd need fo	s eliminate possib or re-lubrication
SCRAPERS:	duty shank				CING: GHT/BLADE: ANSPORT:	9" ~90-100 lbs per blade Width same as cutting width plus 6"		
GANG ANGLE: FINISH:	•	14º to 18º		HIT	CH:	Small Frame – Ca Large Frame – Ca		II
Model No.	Powder coa	ting No. of	Disc Size	No. of Bearings	Approximate Engine HP Required (kW)	Approximate Weight Ibs (kg)		Factory List Price
			100 (Sma					
LTF 100-1618	6		18x1/4"	8	32-47 (25-35)	1600 (727.3)	\$	10,980.00
LTF 100-2018	7'3	3" 20	18x1/4"	8	41-52 (30-40)	1750 (795.5)		11,620.00
		LTF	100B (Lar	ge Frame))			
LTF 100B-2022			22x1/4"	8	60 (45)	2450 (1113.6)		13,750.00
LTF 100B-2422			22x1/4"	8	80 (45)	2700 (1227.3)		14,550.00
LTF 100B-2822 LTF 100B-3222			22x1/4" 22x1/4"	<u> </u>	100 (60)	2900 (1318.2) 3131 (1420.2)		15,505.00
		ill not be assem			. ,			17,100.00
	Note:	LTF100B-3222 Ec <u>OP</u>	quipped with a		mes and clamps			
AB-01-0002	Feathe	ering blade with s	craper for rea	r gang (req	uires 2)	Add 26 (12)	Add	260.00
3H-01-0033	Drag I	Board Kit				Add 51 (23.2)	Add	510.00
								_
AMCO PL Effective		PECIFICATIONS	AND PRICES	SUBJECT T	O CHANGE WIT		. Yazoo C	City, Mississippi
A	າດດ	P. O. E	Box 1107, 80	0 South In -9022 (6	62)746-4464	y, Yazoo City, MS Fax (662)746-68		JSA
				W	ww.amcomfg.co	m		

	DOUBLE OFFSET TANDEM									
		MOD	EL ''F15B''	I THE ALL AND A						
		9'	" Spacing	+++++++++++++++++++++++++++++++++++++++						
(a)))))))))			(F) series							
	No and better	16'6", 18'0", 19	9'6'', 21'0'', 24'0''	Sizes						
			rpose – Workhors							
	Ø.	STANDARI) SPECIFICATIO	NS						
		(Metrics	in Parentheses)							
AXLES:	1-1/2" square, high carbor	cold rolled steel	BEARINGS:	Disc gangs feature maintenance-free bearings with						
	rolled steel			three-year warranty; bearings eliminate possibility						
BLADES:	22" x 1/4"(6mm) Plain dimi	nishing with		of contamination and need for re-lubrication						
	with two feathering blades	on rear gang	BEARING RISERS:	Fabricated steel						
SCRAPERS:	Includes 3/16" x 6½" x 8",	high-carbon steel	WHEELS:	4 - 15" x 8" w/ 9.5Lx15" Tires, 8ply Center Sec.						
	replaceable adjustable scra	aper blades moun	ted	2 - 15" x 8" w/ 9.5Lx15" Tires, 8ply Wing Sec.						
	on bars of 2½" x 2½" square	tubing. The scrape	ers (58 and 66) *	⁴ 4 – 15" x 8" w/ 11Lx15" Tires, 8ply Center Sec.						
	are attached to the 2½" x 3	2" thick arms	(blade only)	4 – 15" x 8" w/ 9.5Lx15" Tires, 8ply Wing Sec.						
	with heavy-duty u-bolts.		HUBS:	Standard duty 6 lug only						
TONGUE:	90" long with tongue jack &	base hitch clevis	TRANSPORT	Light kits, safety chains & a slow moving vehicle						
FINISH:	Powder coated		FEATURES:	sign are standard equipment. Including brackets						
	2 – 4"x8" w/depth control			& electric wiring to the tractor.						
		olding wings	GANG ANGLE:	Preset at 17°. No adjustment necessary						
	1/4" complete to front of r	5 5	WEIGHT:	122 to 140 lbs per blade						
HOSES:	frame. Includes hose bund	le to tractor		337 to 389 lbs per foot						
WRENCH:	1 for gang bolt		TRANSPORT:	Width – 12'6" for all models						
DISC SPACING	G: 9 Inches			Height – 9'6", 10'3", 11'0", 11'9", 12'6"						

				Approximate	Approximate	Factory
Model No.	Cutting	No. of	No. of	Engine HP	Weight	List
	Width	Discs	Bearings	Required (kW)	lbs (kg)	Price
		<u>50"(1.2</u>	27m) MAIN F	<u>RAME</u>		
F15B-4622	16'6" (5.03m)	46	16	155-176 (115-130)	6705 (3041)	\$ 48,455.00
F15B-5022	18'0" (5.49m)	50	16	162-189 (120-140)	7419 (3587)	49,600.00
F15B-5422	19'6" (5.95m)	54	16	169-203 (125-150)	7623 (3457)	51,525.00
F15B-5822*	21'0" (6.41m)	58	16	182-223 (135-165)	8346 (3785)	56,730.00
F15B-6622*	24'0" (7.32m)	66	20	202-243 (150-180)	9306 (4221)	58,645.00
		<u>OPTIO</u>	NAL EQUIP	<u>MENT</u>		
	Shock absorber gar	ng risers in	lieu of Std. ca	ast gang risers,		
	Add per bearing				Add 18 (8) ea	Add ea. 205.00
	(Note: AMCO recor	nmends 1	/4"(6mm) blad	es for use with		
	shock absorber	gangs)				
	22" x 1/4"(6mm) C	utout blad	es in lieu of st	andard	Ded 1.9 (0.9)ea.	-0-
	24" x 1/4"(6mm) C	utout blad	es in lieu of st	andard	Add 4.0 (1.8)ea.	Add ea. 20.00
	24" x 1/4"(6mm) Pl	ain blades	in lieu of stan	dard	Add 6.0 (2.8)ea.	Add ea. 20.00
	26" x 1/4"(6mm) C	utout blad	es in lieu of st	andard	Add 7.8 (3.7)ea.	Add ea. 50.00
	26" x 1/4"(6mm) Pl	ain blades	in lieu of stan	dard	Add 9.8 (4.7)ea.	Add ea. 50.00

AMCO PL Effective January 1, 2025

F.O.B. Yazoo City, Mississippi

SPECIFICATIONS AND PRICES SUBJECT TO CHANGE WITHOUT NOTICE



AMCO Manufacturing Company P. O. Box 1107, 800 South Industrial Parkway, Yazoo City, MS 39194 USA (800)748–9022 (662)746–4464 Fax (662)746–6825 www.amcomfg.com

	D	OUBLE OI	FFSET TA DEL ''F15''	NDF	E M		
			" spacing		the second se		
			(F) series				
		24'0'', 2	7'0", 30'0" Sizes			PROTEST	
5			y Tillage – Heavy	•			
1.8		STANDARD) SPECIFICATIO	ONS			
		•	s in Parentheses)			Chillen C	
	/2" square, high carbo		HYDRAULIC HOSES:		mplete to front of main		
	x1/4"(6mm) Plain Dimin	-			ncludes hose bundle to		
	n two feathering blades		BEARINGS:	-	gs feature maintenance	-	
	udes 3/16" x 6½" x 8",	-	-1		ar warranty; bearings e		
-	laceable adjustable scr				mination and need for r	re-lubrication	
	bars of 2½" x 2½" square	•					
	attached to the 2½" x	½" thick arms	WHEELS:		<10" w/ 12.5Lx15" Tire		
	h heavy-duty u-bolts.				<pre></pre>		
	long with tongue jack a				<pre>(10" w/ 11Lx15" Tires,</pre>		
	EPTH GAUGE WHEEL &		(only)		< 8" w/ 11Lx15" Tires, 8		
5	ratchet jack on 27' & 3 S: 2 - 4"x12" center lif		HUBS: DISC SPACING:	9 Inches	for center sec. and std	i. 6 lug on wings.	
						00000000	
	DEPTH depth control (30 3–1/2"x12" wing lift w		GANG ANGLE: WEIGHT:	Preset at 17°. No adjustment necessary 135 to 145 lbs per blade			
	TH depth control (3000		WEIGHT.		90 lbs per foot		
	4"X24" for folding wing		TRANSPORT		s, safety chains & a slow	v movina vehicle	
	S: Fabricated steel	,5 (5000 1 5))	FEATURES:	-	standard equipment. In	-	
DISC SPACING:				-	c wiring to the tractor.		
FINISH: Pow	/der coated		TRANSPORT:	Width –	-		
WRENCH: 1 fc					12'0" on 27', 13'3", on	30' Models	
			Approxir		Approximate	Factory	
Model No.	Cutting	No. of No. of	Engine	HP	Weight	List	
	Width	Discs Bearings			lbs (kg)	Price	
F15-6624*	24'0" (7.3m)	66 20	230-275 (17		11591 (5257)	\$ 73,886.00	
	27'0" (8.24m)	74 22	243-297 (18	30-220)	12283 (5571)		
						81,283.00	
	30'0" (9.15m)	82 22	256-318 (19		12935 (5867)	81,283.00	
		OPTIONAL EQUI	256–318 (19 PMENT	90-235)			
	(Note : When upgrad	OPTIONAL EQUI de to 8 lug hub you m	256–318 (19 PMENT nust use 15" x 10" w	90-235)			
	(Note : When upgrac Shock absorber gan	OPTIONAL EQUI de to 8 lug hub you m g risers in lieu of Std.	256–318 (19 PMENT nust use 15" x 10" w	90-235)	12935 (5867)	84,525.00	
	(Note : When upgrac Shock absorber gan Add per bearing	OPTIONAL EQUI de to 8 lug hub you m g risers in lieu of Std.	256–318 (19 I <mark>PMENT</mark> nust use 15" x 10" w . cast gang risers,	90-235)			
	(Note : When upgrac Shock absorber gan Add per bearing	OPTIONAL EQUI de to 8 lug hub you m g risers in lieu of Std. nmends 1/4"(6mm) b	256–318 (19 I <mark>PMENT</mark> nust use 15" x 10" w . cast gang risers,	90-235)	12935 (5867)	84,525.00	
	(Note : When upgrad Shock absorber gan Add per bearing (Note: AMCO recon shock absorber g	OPTIONAL EQUI de to 8 lug hub you m g risers in lieu of Std. nmends 1/4"(6mm) b	256–318 (19 IPMENT hust use 15" x 10" w . cast gang risers, lades for use with	90-235)	12935 (5867)	84,525.00	
	(Note : When upgrad Shock absorber gan Add per bearing (Note: AMCO recon shock absorber g	OPTIONAL EQUI de to 8 lug hub you m g risers in lieu of Std. nmends 1/4"(6mm) bl gangs) le hub and wheel in li	256–318 (19 IPMENT hust use 15" x 10" w . cast gang risers, lades for use with	90-235)	12935 (5867)	84,525.00	
F15-8224	(Note: When upgrac Shock absorber gan Add per bearing (Note: AMCO recon shock absorber g (4) Heavy Duty 8 ho 6 hole (Center :	OPTIONAL EQUI de to 8 lug hub you m g risers in lieu of Std. nmends 1/4"(6mm) bl gangs) le hub and wheel in li	256-318 (19 PMENT nust use 15" x 10" w . cast gang risers, lades for use with ieu of standard	90-235)	12935 (5867) Add 18 (8) ea	84,525.00 Add ea. 205.00	
F15-8224	(Note: When upgrac Shock absorber gan Add per bearing (Note: AMCO recon shock absorber g (4) Heavy Duty 8 ho 6 hole (Center 15" x 10" wheels in 22" x 1/4"(6mm) Pla	OPTIONAL EQUI de to 8 lug hub you m ig risers in lieu of Std. mmends 1/4"(6mm) bl gangs) le hub and wheel in li section only) lieu of 15" x 8" stand ain blades in lieu of st	256-318 (19 PMENT hust use 15" x 10" w . cast gang risers, lades for use with ieu of standard lard tandard	90-235)	12935 (5867) Add 18 (8) ea Add 20.0 (9.1) Add 6.0 (2.7)ea. Ded 6.0 (2.7)ea.	84,525.00 Add ea. 205.00 Add 665.00	
F15-7424 F15-8224 AN-20-0001	(Note: When upgrac Shock absorber gan Add per bearing (Note: AMCO recon shock absorber g (4) Heavy Duty 8 ho 6 hole (Center 15" x 10" wheels in 22" x 1/4"(6mm) Pla 22" x 1/4"(6mm) Cu	OPTIONAL EQUI de to 8 lug hub you m ig risers in lieu of Std. mmends 1/4"(6mm) bl gangs) le hub and wheel in li section only) lieu of 15" x 8" stand ain blades in lieu of st utout blades in lieu of	256-318 (19 PMENT hust use 15" x 10" w . cast gang risers, lades for use with ieu of standard lard tandard f standard	90-235)	12935 (5867) Add 18 (8) ea Add 20.0 (9.1) Add 6.0 (2.7)ea. Ded 6.0 (2.7)ea. Ded 7.9 (3.6)ea.	84,525.00 Add ea. 205.00 Add 665.00 -0-	
F15-8224	(Note: When upgrac Shock absorber gan Add per bearing (Note: AMCO recon shock absorber g (4) Heavy Duty 8 ho 6 hole (Center : 15" x 10" wheels in 22" x 1/4"(6mm) Pla 22" x 1/4"(6mm) Cu 24" x 1/4"(6mm) Cu	OPTIONAL EQUI de to 8 lug hub you m g risers in lieu of Std. nmends 1/4"(6mm) bl gangs) le hub and wheel in li section only) lieu of 15" x 8" stand ain blades in lieu of st utout blades in lieu of	256-318 (19 PMENT hust use 15" x 10" w . cast gang risers, lades for use with ieu of standard lard tandard f standard f standard	90-235)	12935 (5867) Add 18 (8) ea Add 20.0 (9.1) Add 6.0 (2.7)ea. Ded 6.0 (2.7)ea. Ded 7.9 (3.6)ea. Ded 2.0 (0.9)ea.	84,525.00 Add ea. 205.00 Add 665.00 -0- Ded ea. 13.00 Ded ea. 13.00 -0-	
F15-8224	(Note: When upgrad Shock absorber gan Add per bearing (Note: AMCO recon shock absorber g (4) Heavy Duty 8 ho 6 hole (Center 15" x 10" wheels in 22" x 1/4"(6mm) Cu 24" x 1/4"(6mm) Cu 26" x 1/4"(6mm) Cu	OPTIONAL EQUI de to 8 lug hub you m g risers in lieu of Std. nmends 1/4"(6mm) bl gangs) le hub and wheel in li section only) lieu of 15" x 8" stand ain blades in lieu of atout blades in lieu of atout blades in lieu of	256-318 (19 PMENT nust use 15" x 10" w . cast gang risers, lades for use with ieu of standard lard tandard f standard f standard f standard	90-235)	12935 (5867) Add 18 (8) ea Add 20.0 (9.1) Add 6.0 (2.7)ea. Ded 6.0 (2.7)ea. Ded 7.9 (3.6)ea. Ded 2.0 (0.9)ea. Add 3.8 (1.8)ea.	84,525.00 Add ea. 205.00 Add 665.00 -0- 0- Ded ea. 13.00 Ded ea. 13.00 -0- Add ea. Add ea. 26.00	
F15-8224	(Note: When upgrad Shock absorber gan Add per bearing (Note: AMCO recom shock absorber g (4) Heavy Duty 8 ho 6 hole (Center 15" x 10" wheels in 22" x 1/4"(6mm) Pla 22" x 1/4"(6mm) Cu 26" x 1/4"(6mm) Cu 26" x 1/4"(6mm) Pla	OPTIONAL EQUI de to 8 lug hub you m g risers in lieu of Std. mmends 1/4"(6mm) bl gangs) de hub and wheel in li section only) lieu of 15" x 8" stand ain blades in lieu of st utout blades in lieu of atout blades in lieu of ain blades in lieu of st	256-318 (19 PMENT nust use 15" x 10" w . cast gang risers, lades for use with ieu of standard lard tandard f standard f standard f standard	90-235)	12935 (5867) Add 18 (8) ea Add 20.0 (9.1) Add 6.0 (2.7)ea. Ded 6.0 (2.7)ea. Ded 7.9 (3.6)ea. Ded 2.0 (0.9)ea.	84,525.00 Add ea. 205.00 Add 665.00 -0- 0- Ded ea. 13.00 Ded ea. 13.00 -0- Add ea. Add ea. 26.00	
F15-8224	(Note: When upgrad Shock absorber gan Add per bearing (Note: AMCO recon shock absorber g (4) Heavy Duty 8 ho 6 hole (Center 15" x 10" wheels in 22" x 1/4"(6mm) Cu 24" x 1/4"(6mm) Cu 26" x 1/4"(6mm) Cu	OPTIONAL EQUI de to 8 lug hub you m g risers in lieu of Std. mmends 1/4"(6mm) bl gangs) de hub and wheel in li section only) lieu of 15" x 8" stand ain blades in lieu of st utout blades in lieu of atout blades in lieu of ain blades in lieu of st	256-318 (19 PMENT nust use 15" x 10" w . cast gang risers, lades for use with ieu of standard lard tandard f standard f standard f standard	90-235)	12935 (5867) Add 18 (8) ea Add 20.0 (9.1) Add 6.0 (2.7)ea. Ded 6.0 (2.7)ea. Ded 7.9 (3.6)ea. Ded 2.0 (0.9)ea. Add 3.8 (1.8)ea.	84,525.00 Add ea. 205.00 Add 665.00 -0- 0- Ded ea. 13.00 Ded ea. 13.00 -0- Add ea. Add ea. 26.00	
F15-8224 AN-20-0001 BC-01-0003	 (Note: When upgrad Shock absorber gan Add per bearing (Note: AMCO recon shock absorber g (4) Heavy Duty 8 ho 6 hole (Center : 15" x 10" wheels in 22" x 1/4"(6mm) Pla 22" x 1/4"(6mm) Cu 24" x 1/4"(6mm) Cu 26" x 1/4"(6mm) Cla 26" x 1/4"(6mm) Pla Hydraulic Tongue A 	OPTIONAL EQUI de to 8 lug hub you m g risers in lieu of Std. mmends 1/4"(6mm) bl gangs) de hub and wheel in li section only) lieu of 15" x 8" stand ain blades in lieu of st utout blades in lieu of atout blades in lieu of ain blades in lieu of st	256-318 (19 PMENT nust use 15" x 10" w . cast gang risers, lades for use with ieu of standard lard tandard f standard f standard f standard	90-235)	12935 (5867) Add 18 (8) ea Add 20.0 (9.1) Add 6.0 (2.7)ea. Ded 6.0 (2.7)ea. Ded 7.9 (3.6)ea. Ded 2.0 (0.9)ea. Add 3.8 (1.8)ea. Add 5.8 (2.8)ea.	84,525.00 Add ea. 205.00 Add 665.00 -0- 0 Ded ea. 13.00 0ed ea. 13.00 -0- Add ea. Add ea. 26.00 Add ea. 26.00 1,395.00 1,395.00	
F15-8224 AN-20-0001 BC-01-0003	(Note: When upgrad Shock absorber gan Add per bearing (Note: AMCO recom shock absorber g (4) Heavy Duty 8 ho 6 hole (Center 15" x 10" wheels in 22" x 1/4"(6mm) Cu 24" x 1/4"(6mm) Cu 26" x 1/4"(6mm) Cu 26" x 1/4"(6mm) Cu 26" x 1/4"(6mm) Pla Hydraulic Tongue A	OPTIONAL EQUI de to 8 lug hub you m g risers in lieu of Std. nmends 1/4"(6mm) bl gangs) le hub and wheel in li section only) lieu of 15" x 8" stand ain blades in lieu of st utout blades in lieu of utout blades in lieu of ain blades in lieu of ain blades in lieu of stout blades in lieu of stout blades in lieu of tout blades in lieu of stout blades in lieu of ain blades in lieu of st djust Kit *New *	256-318 (19 PMENT nust use 15" x 10" w . cast gang risers, lades for use with ieu of standard lard tandard f standard f standard f standard tandard tandard	90-235) vheel)	12935 (5867) Add 18 (8) ea Add 20.0 (9.1) Add 6.0 (2.7)ea. Ded 6.0 (2.7)ea. Ded 7.9 (3.6)ea. Ded 2.0 (0.9)ea. Add 3.8 (1.8)ea. Add 5.8 (2.8)ea.	84,525.00 Add ea. 205.00 Add 665.00 -0- 0 Ded ea. 13.00 0ed ea. 13.00 -0- Add ea. Add ea. 26.00 Add ea. 26.00 1,395.00 1,395.00	
F15-8224 AN-20-0001 BC-01-0003	(Note: When upgrad Shock absorber gan Add per bearing (Note: AMCO recom shock absorber g (4) Heavy Duty 8 ho 6 hole (Center 15" x 10" wheels in 22" x 1/4"(6mm) Cu 24" x 1/4"(6mm) Cu 26" x 1/4"(6mm) Cu 26" x 1/4"(6mm) Cu 26" x 1/4"(6mm) Pla Hydraulic Tongue A	OPTIONAL EQUI de to 8 lug hub you m g risers in lieu of Std. mmends 1/4"(6mm) bl gangs) de hub and wheel in li section only) lieu of 15" x 8" stand ain blades in lieu of st utout blades in lieu of atout blades in lieu of ain blades in lieu of st	256-318 (19 PMENT nust use 15" x 10" w . cast gang risers, lades for use with ieu of standard lard tandard f standard f standard f standard tandard tandard SUBJECT TO CHAN	90-235) vheel)	12935 (5867) Add 18 (8) ea Add 20.0 (9.1) Add 6.0 (2.7)ea. Ded 6.0 (2.7)ea. Ded 7.9 (3.6)ea. Ded 2.0 (0.9)ea. Add 3.8 (1.8)ea. Add 5.8 (2.8)ea. F.O.1 OUT NOTICE	84,525.00 Add ea. 205.00 Add 665.00 -0- Ded ea. 13.00 Ded ea. 13.00 -0- Add ea. 26.00 Add ea. 26.00	
F15-8224 AN-20-0001 BC-01-0003 AMCO PL Effectiv	(Note: When upgrad Shock absorber gan Add per bearing (Note: AMCO recom shock absorber g (4) Heavy Duty 8 ho 6 hole (Center 15" x 10" wheels in 22" x 1/4"(6mm) CL 24" x 1/4"(6mm) CL 26" x 1/4"(6mm) CL 26" x 1/4"(6mm) CL 26" x 1/4"(6mm) Pla Hydraulic Tongue A	OPTIONAL EQUI de to 8 lug hub you m g risers in lieu of Std. mmends 1/4"(6mm) bl gangs) de hub and wheel in li section only) lieu of 15" x 8" stand ain blades in lieu of st utout blades in lieu of atout blades in lieu of atout blades in lieu of atout blades in lieu of stout blades in lieu of stout blades in lieu of ain blades in lieu of st djust Kit *New *	256-318 (19 IPMENT inust use 15" x 10" w . cast gang risers, lades for use with ieu of standard lard tandard f standard f standard f standard tandard SUBJECT TO CHAN AMCO Manu	0-235) vheel) <u>Vheel)</u> vheel) vheel) vheel) vheel) vheel) vheel) vheel)	12935 (5867) Add 18 (8) ea Add 20.0 (9.1) Add 6.0 (2.7)ea. Ded 6.0 (2.7)ea. Ded 7.9 (3.6)ea. Ded 2.0 (0.9)ea. Add 3.8 (1.8)ea. Add 5.8 (2.8)ea. F.O.I OUT NOTICE g Company	84,525.00 Add ea. 205.00 Add 665.00 -0- Ded ea. 13.00 Ded ea. 13.00 -0- Add ea. 26.00 Add ea. 26.00 Add ea. 26.00 1,395.00 1,395.00	
AN-20-0001 3C-01-0003 AMCO PL Effectiv	(Note: When upgrad Shock absorber gan Add per bearing (Note: AMCO recom shock absorber g (4) Heavy Duty 8 ho 6 hole (Center 15" x 10" wheels in 22" x 1/4"(6mm) Cu 24" x 1/4"(6mm) Cu 26" x 1/4"(6mm) Cu 26" x 1/4"(6mm) Cu 26" x 1/4"(6mm) Pla Hydraulic Tongue A	OPTIONAL EQUI de to 8 lug hub you m g risers in lieu of Std. mmends 1/4"(6mm) bl gangs) de hub and wheel in li section only) lieu of 15" x 8" stand ain blades in lieu of st atout blades in lieu of atout blades in lieu of atout blades in lieu of st djust Kit *New* IONS AND PRICES S P. O. Box 1107,	256-318 (19 IPMENT nust use 15" x 10" w . cast gang risers, lades for use with ieu of standard lard tandard f standard f standard f standard tandard GUBJECT TO CHAN AMCO Manu , 800 South Indus	0-235) vheel) JGE WITH Ifacturin trial Park	12935 (5867) Add 18 (8) ea Add 20.0 (9.1) Add 6.0 (2.7)ea. Ded 6.0 (2.7)ea. Ded 7.9 (3.6)ea. Ded 2.0 (0.9)ea. Add 3.8 (1.8)ea. Add 5.8 (2.8)ea. F.O.1 OUT NOTICE	84,525.00 Add ea. 205.00 Add 665.00 -0- Ded ea. 13.00 Ded ea. 13.00 -0- Add ea. 26.00 Add ea. 26.00 Add ea. 26.00 1,395.00 1,395.00 B. Yazoo City, Mississipp 39194 USA 39194 USA	

www.amcomfg.com www.facebook.com/AMCOManufacturingInc

PROT	DOUBLE O	FFSET TAN	DEM
	MOI	DEL "F15"	
Dilli	g	" Spacing	+++++++++++++++++++++++++++++++++++++++
		(F) series	
	34'6''	AND 39'0" Sizes	
	Heavy Prin	mary Tillage – Giant	
	STANDAR	D SPECIFICATIONS	
	(Metric	s in Parentheses)	
AXLES:	1-1/2" square, high carbon cold rolled steel	HYDRAULIC HOSES:	1/4" complete to front of main
BLADES:	24" x 1/4"(6mm) Plain with		Includes hose bundle to tractor
	diminishing leveling blades	BEARINGS:	Disc gangs feature maintenance-free bearings with
SCRAPERS	: Includes 3/16" x 6½" x 8", high-carbon steel		three-year warranty; bearings eliminate possibility
	replaceable adjustable scraper blades mounte	ed	of contamination and need for re-lubrication
	on bars of 2½" x 2½" square tubing. The scrap	e BEARING RISERS:	Fabricated steel
	are attached to the $2\frac{1}{2}$ " x $\frac{1}{2}$ " thick arms	WHEELS:	4 - 15" x 10" w/ 12.5Lx15" Tires, 12ply Center Sec.
	with heavy-duty u-bolts.		4 – 15" x 8" w/ 11Lx15" Tires, 8ply Wing Sec.
TONGUE:	90" long with tongue jack & base hitch clevis	HUBS:	8 lug hub on center sec. and std. 6 on wings.
	NG DEPTH GAUGE WHEEL & TIRE: With	WRENCH:	1 for gang bolt
	adj. ratchet jack on 34'6" & 39' models	GANG ANGLE:	Preset at 17°. No adjustment necessary
HYDRAULI	C CYLINDERS:	WEIGHT:	135 to 145 lbs per blade
	2 – 4"x12" center lift w/DIAL–A–DEPTH		375 to 390 lbs per foot
	depth control (3000 PSI)	TRANSPORT	Light kits, safety chains & a slow moving vehicle
	2 – 3–1/2"x12" wing lift w/DIAL-A-	FEATURES:	sign are standard equipment. Including brackets
	DEPTH depth control (3000 PSI)		& electric wiring to the tractor.
	4 – 4"X24" for folding wings (2500 PSI)	TRANSPORT WIDTH:	Under 17'6"
DISC SPAC	ING: 9 Inches	TRANSPORT HEIGHT:	14'0" on 34'6" , 15'9" on 39'0" Model
FINISH:	Powder coated		

Model No.	Cutting Width	No. of Discs	No. of Bearings	Approximate Engine HP Required (kg)		Approximate Weight Ibs (kg)		actory List Price
F15- 9424	34'6" (10.52m)	94	26	310-378 (230-280)		15423 (6995)	¢o	5,850.00
F15-10624	39'0" (11.90m)	106	30	337-405 (250-300)		16671 (7561)		3,225.00
		<u>OPTIC</u>	ONAL EQUIPM					
AN-20-0001	15" x 10" wheels in	" x 8" standard	Add	6.0 (2.7)ea.		-0-		
	Add per bearing	Shock absorber gang risers in lieu of Std. cast gang risers, Add per bearing (Note: AMCO recommends 1/4"(6mm) blades for use with shock absorber gangs)						205.00
AN-20-0001	15" x 10" wheels in	lieu of 15	" x 8" standard	ł	Add	6.0 (2.7)ea.		-0-
	22" x 1/4"(6mm) Pl 22" x 1/4"(6mm) Cl 24" x 1/4"(6mm) Cl 26" x 1/4"(6mm) Cl	utout blad utout blad	es in lieu of st es in lieu of st	andard andard	Ded Ded Ded	6.0 (2.7)ea. 7.9 (3.6)ea. 2.0 (0.9)ea.	Ded ea. Ded ea. Add ea.	13.00
	26" x 1/4"(6mm) C 26" x 1/4"(6mm) Pl				Add Add	3.8 (1.8)ea. 5.8 (2.8)ea.	Add ea.	
BC-01-0003	Hydraulic Tongue A					5.0 (2.0)ca.	, luu ca.	1,395.00
AMCO PL Effective	January 1, 2025					F.O.I	B. Yazoo C	City, Mississippi

SPECIFICATIONS AND PRICES SUBJECT TO CHANGE WITHOUT NOTICE



AMCO Manufacturing Company P. O. Box 1107, 800 South Industrial Parkway, Yazoo City, MS 39194 USA (800)748–9022 (662)746–4464 Fax (662)746–6825 www.amcomfg.com

	+	Ś]		FFSET TA		-0-	HHHHHHHH
-					9" spacing		Shield	and the state of t
ALA			ŀ		(F) series			HUBBLIC
				Ger	neral Purpose			
and the second s					D SPECIFICATIO	NS		
, i					s in Parentheses)			
AXLES:	Four 1	-1/2" square, hig	h carbon (-	BEARINGS:	Disc gangs feature m	aintenance-free	e bearings with
	rolled	-				three-year warranty;		-
LADES:	22" x 1	l /4"(6mm) Plain d	iminishin	g with		of contamination and	d need for re-lui	orication
	two fea	athering blades o	n rear gan	g	BEARING RISERS:	Fabricated steel		
CRAPERS	: Includ	es 3/16" x 6½" x	8", high-c	arbon steel	WHEELS:	2 - 15" x 8" w/ 9.5Lx1	5" Tires, 8ply on 9	'3", 10'6", 12'0"
	replac	eable adjustable	scraper b	lades mounte	ed *	4 – 15" x 8" w/ 9.5Lx1	5" Tires, 8ply (13'6	5",15' and 16'6")
	-	s of 2½" x 2½" sq	-			std. 6 lug hubs		
	are att	ached to the $2\frac{1}{2}$	' v 1⁄″ thic	k arms	WRENCH:	One for gang bolts		
				K di i i S	WRENCH.	One for gang bons		
FONGUE:		eavy-duty u-bolts		hitch clovic	GANG ANGLE:	Adjustable 18° to 22°	Front 17° to 21	° Rear
UNGUE:		ble ductile iron cl			GANG ANGLE: WEIGHT:	106 to 120 lbs per bl		πται
· · · · · · · · · · · · · · · · · · ·					296 to 337 lbs. per f			
					Light kits, safety cha		vina vehicle	
						sign are standard equipment. Including brackets		
DISC SPAC						& electric wiring to the		
INISH:		r coated				H: Width of cut plus 1		
	Tomac				Approximate	Approximat		Factory
Model No).	Cutting	No. of	No. of	Engine HP	Weight		List
		Width	Discs	Bearings	Required (kw)	lbs (kg)		Price
F17-26	22	9'3" (2.82m)	26	8	68-101 (50-75)	3414 (1548) \$	22,255.00
F17-30		10'6" (3.20m)	30	8	81-108 (60-80)	3698 (1677)	23,450.00
F17-34	22	12'0" (3.66m)	34	8	95-122 (70-90)	3982 (1806)	24,665.00
F17-38		13'6" (4.12m)	38	12	108-135 (80-100)	4816 (2184		29,870.00
F17-42		15'0" (4.68m)	42	12	122-155 (90-115)			31,075.00
F17-46	22*	16'6" (5.15m)	46	12	142-176 (105-130) 5644 (2560)	32,330.00
		*Includes 2 outri		-				
				AL EQUIPM				
		-		s in lieu of Sto	l. cast gang risers			
		Add per beari	-	1 (4" (6	h la da a famina a	Add 18 (8) ea	Add ea.	205.00
		(Note: AMCO rec			blades for use			
		with shock ab	solbel ya	ngs)				
	01	15" x 8" dual whe	els with 9.	5L in lieu of s	ingle on 9'3", 10'6", 1	2'0Add 106.0 (2.8)e	a. Add ea.	1,475.00
R-14-00					ngle on 9'3", 10'6", 12			1,625.00
		22" x 1/4"(6mm)	Cutout bl	ades in lieu o	of standard	Ded 1.9 (0.9)ea	.	-0-
		24" x 1/4"(6mm)				Add 4.0 (1.8)ea.	Add ea.	20.00
3R-14-00 3R-14-00			Plain blac	les in lieu of :	standard	Add 6.0 (2.8)ea.		20.00
		24" x 1/4"(6mm)	i lain biac					
		24" x 1/4"(6mm)						
		24" x 1/4"(6mm)						



AMCO Manufacturing Company P. O. Box 1107, 800 South Industrial Parkway, Yazoo City, MS 39194 USA (800)748-9022 (662)746-4464 Fax (662)746-6825

www.amcomfg.com www.facebook.com/AMCOManufacturingInc



HYDRAULIC TERRACING PLOW

MODEL "TJ3" 10-1/2" Spacing () series STANDARD SPECIFICATIONS (Matrice in Departments)



			(Metri	cs in Parentheses)					
AXLES:	1–1/2" square	, high carbon	cold	TILT INDICATOR:	Allows positive setti	ng of gang	s at		
	rolled steel				desired tilt from driv	vers seat			
BLADES:	26" x 1/4"(6m	m) Plain with 1	0" backup	MAIN FRAME:	7" X 7" X 3/8" Tool	bar with AS	AE Cat. III		
	blades on insid	de and outside	blades,		hitch for quick coupler and conventional				
	with two 20" x	1/4" end blac	les with		three point				
	10" backup bla	ades		BEARINGS:	Disc gangs feature maintenance-free bearings				
SCRAPERS:	Includes 3/16	" x 6½" x 8", h	igh-carbon ste	el	with three-year warranty; bearings eliminat				
	replaceable ad	djustable scra	per blades mou	unted	possibility of contamination and need for				
	on bars of 2½'	" x 2½" square	tubing. The sc	crapers	re-lubrication				
	are attached t	o the 2½" x ½	" thick arms	SPACER SPOOLS:	Fabricated steel				
	with heavy-du	ıty u-bolts.		TRANSPORT WIDTH:	9'				
GANG ANGL	E: Adjustable f	rom 21° to 29°		WRENCH:	One for gang bolts				
GANG TILT:	Hydraulically	controlled fror	n 18°	PARKING STANDS:	Two				
	down to 43° u	р		HYD. CYLINDERS:	Two 4"x16" independent (3000 PSI)				
WEIGHT:	201 lbs per bla	ade,		HYDRAULIC HOSES:	Four 3/8" diameter	hoses to m	ount		
	190 lbs per fo	ot			from hydraulic cylin	ders to trac	tor		
FINISH:	Powder coated	l		GANG FRAME:	6" X 4" X 3/8" Welde	ed Tube			
				Approximate	Approximate		Factory		
Model No.	Width of	No. of	No. of	Engine HP	Weight		List		
	Unit	Discs	Bearings	Required (kW)	lbs (kg)		Price		
TI2 1026	16'10"	1.0	C	176-270 (130-200)	3212 (1460)				
TJ3-1826	1610	18	6	170-270 (130-200)	5212 (1400)		\$ 21,060.00 #		
		ΟΡΤΙΟΝΑΙ	EQUIPMENT				#		
	Shock absorbe	er gang risers i	n lieu of Std. ca	ast gang risers,					
	Add per be				Add 18 (8.2) ea	Add ea	215.00		
		-	s in lieu of star	ndard	Ded 1.5 (0.7)ea.		-0-		
	ŀ				ł	1			



SPECIFICATIONS AND PRICES SUBJECT TO CHANGE WITHOUT NOTICE



AMCO Manufacturing Company P. O. Box 1107, 800 South Industrial Parkway, Yazoo City, MS 39194 USA

(800)748-9022 (662)746-4464 Fax (662)746-6825

www.amcomfg.com

SHIELD	9		9" 0	S ''LF6'' and ''LJ(r 10-1/2" Spacing (F) & (J) series RD SPECIFICATION	a second		NAME OF
				rics in Parentheses)	-		
AXLES: BLADES:	1–1/2" sq, high 24" x 1/4"(6mm) blade behind ou) Plain with	10" backup	GANG ANGLE: TILT INDICATOR:	18° to 28° One to mount with for adjustment on t		l. Cylinder
SCRAPERS:	Includes 3/16" x 6½" x 8", high-carbon ste replaceable adjustable scraper blades mot		unted	7" X 4" X 3/8" Tool and Cat. III hitch for	r quick cou		
	on bars of $2\frac{1}{2}$ " x $2\frac{1}{2}$ " square tubing. The so are attached to the $2\frac{1}{2}$ " x $\frac{1}{2}$ " thick arms with heavy-duty u-bolts.			BEARINGS:	conventional three Disc gangs feature ma three-year warranty; b	lintenance-fi	-
GANG TILT: HYD. CYLINDE	Hydraulically controlled-on-the-go adjustment RS: One 3" x 8" and one 3-1/4" x 8"			SPACING:	of contamination and 9" on LF6, 10-1/		lubrication
	rephasing c OSES: 3/8" dia. Ho hydraulic cy	ylinders to o ses to mour	control tilt nt from	SPACER SPOOLS: TRANSPORT WIDT WRENCH:	Fabricated steel	-	
FINISH:	Powder coated						
Model No.	Adjustable Cutting Width	No. of Discs	Blade Spacing	Approximate Engine HP Required (kW)	Approximate Weight Ibs (kg)		Factory List Price
		0.000	(F) series	hequired (kitt)			
LF6-824 LF6-1024	8'11" to 9'11" 10'5" to 11'5"	8	9" 9"	108-169 (80-125) 122-203 (90-150)	2060 (934) 2260 (1025)	\$	16,700.00 17,380.00
LF6-1224	11'11" to 12'11"		9"	135-236 (100-175)	2460 (1116)		18,520.00
			(J) series				
_J6-824	9'5" to 10'5"	8	10-1/2"	115-189 (85-140)	2160 (980)		16,865.00
_J6-1024	11'1" to 12'1"	10	10-1/2"	135-216 (100-160)	2360 (1070)		17,665.00
J6-1224	12'9" to 13'9"	12	10-1/2"	155-243 (115-180)	2560 (1160)		18,800.00
		OPT	IONAL EQUIPI	<u>MENT</u>			
AD-01-0007	Feathering blade	e (set of 2) w	ith scraper and	d back-up blade	Add 74.0 (34.0)	Add	726.00
	(Note: Featherin bumper washers	-	uires two drille	d and tapped			
	24"x1/4"(6mm)	cutout blade	es in lieu of sta	ndard	Ded ea. 1.3 (0.6)		-0-
	26"x1/4"(6mm)	•			Add ea. 5.8 (2.6)	Add ea.	26.00
	26"x1/4"(6mm)	cutout blade	es in lieu of sta	ndard	Add ea. 3.8 (1.7)	Add ea.	26.00
			OTHER ST	ANDARD FEATURES			
Two par	rking stands.		<u></u>		ly reverse to tear down	levees.	
	ble cutting width.				t iron bearing risers.		
	he levee feature-g e tractor to follow t	-			Plows feature our exclu bearing with a TWO yea		
from the							



(800)748-9022 (662)746-4464 Fax (662)746-6825 www.amcomfg.com

Siliein			MODELS '	LEVI 'MLF6''			- ditte		MALL.
	/		וס "9	· 10-1/2"	Spacing	0	dist.		ag
				(F) & (J) se RD SPECI	ries FICATION	S			
				ics in Pare		0			
AXLES:	1-1/2" square	, high carbo	n cold		MAIN FRAME	: 7" X	4" X 3/8" To	ol bar with	ASAE Cat. II
	rolled steel						Cat. III hitch	-	oupler and
BLADES:	24" x 1/4"(6m		-				entional thre		c
SCRAPERS:	blade behind c Includes 3/16'		,		BEARINGS:				-free bearings w
SCRAFERS.	replaceable ac		-				ntamination a		liminate possibili e-lubrication
	on bars of 2½"	-	-			01 00		nu neeu ioi i	enubrication
	are attached t	•	-	•	SPACING:	9" oi	n MLF6		
	with heavy-du	ty u-bolts.				10-1	/2" on MLJ6		
GANG TILT:	Manually controlled				SPACER SPOC	DLS : Fabr	icated steel		
GANG ANGLE:	18° to 28°				TRANSPORT		" on 8-blade		
	One for gang b Powder coated				WIDTH:	12'6	" on 10-blad	e models	
FINISH:	Adjustable			Annro	ximate	Anr	oroximate		Factory
Model No.	Cutting	No. of	Blade		ne HP		Weight		List
			(F) series		-				
MLF6-824	8'11" to 9'11"	8	9"	108-169	(80-125)	20	060 (934)	\$	15,757.00
MLF6-1024	10'5" to 11'5"	10	9"		(90-150)	-	60 (1025)		16,460.00
MLF6-1224	11'11" to 12'11"	12	9" (J) series	137-238	(100–175)	24	60 (1116)		17,625.00
MLJ6-824	9'5" to 10'5"	8	10-1/2"	115-189	(85-140)	21	60 (980)		15,990.00
MLJ6-1024	11'1" to 12'1"	10	10-1/2"		(100–160)	-	60 (1070)		16,700.00
MLJ6-1224	12'9" to 13'9"	12	10-1/2"	155-243	(115–180)	25	60 (1160)		17,860.00
		<u>OPTIO</u>	NAL EQUIPME	<u>NT</u>					
AD-01-0007	Feathering blade					Add 7	4.0 (34.0)	Add	726.00
	(Note: Feathering		uires two drilleo	d and tappe	ed				
	bumper washers	#9579A)							
	24"x1/4"(6mm) o	utout blade	s in lieu of sta	ndard		Ded ea.	1.3 (0.6)		-0-
	26"x1/4"(6mm) p					Add ea.	5.8 (2.6)	Add ea.	26.00
	26"x1/4"(6mm) o	utout blade	s in lieu of sta	ndard		Add ea.	3.8 (1.7)	Add ea.	26.00
			OTHER ST.		EATIIDES				
Two park	ing stands.		<u>OTTIER 31</u>			ly reverse	to tear down	levees.	
-	le cutting width.				Ductile cas	-			
	e levee feature-ga	-					ure our exclu		
from the	tractor to follow t	rue on shar	ply curving leve	ees.	O-Shield®	bearing w	ith a TWO ye	ar warranty	
AMCO PL Effective	e January 1, 2025							F.O.B. Yazo	o City, Mississipp
			AND PRICES S	UBJECT TO	CHANGE	WITHOUT	NOTICE		,,,
	000) Manufact	-			
IHI	nco	P.	O. Box 1107,						4 USA
		,	(800)74	48-9022	(662)746- <u>www.amcc</u>		ax (662)746	0625	



AMCO ROTARY DITCHER

F.O.B. Yazoo City, Mississippi

			STANDARD SP	ECIFICATIONS			🕉 1		
VERTICAL DITC	CHER:	2 size heads to cho	ose from	BUSTER SHANK:	Standard on all AMCO	Ditchers			
		5 heat treated repla	aceable blades						
				IDLER SPROCKET:	Adjustable idler sprock	et to main	tain drive		
					chain tension.				
LEFT OFFSET D	ITCHER:	2 size heads to cho	ose from	HITCH:	Cat. II or III three point	or quick c	oupler		
		5 heat treated repla	aceable blades	PARKING STAND:	2				
					: 3/8" thick. Adjustable &				
FINISH:		Powder coated		SHIPPING:	SHIPPINC: All AMCO Ditchers are shipped 100%				
CHAIN CASE:		6" x 10" structural t	tubing with	TRACTORS	assembled and palletize	eu.			
CHAIN CASE.		double 80 riveted d	-	HP RANGE:	For 60 to 150 engine h	orcopowo	r		
		runs in oil bath, Ca		-	For ou to 150 engine in	orsepowe	I		
		and 22 tooth drive		SKID SHOE:	Ratchet jack adjustable	concave	kid shoe		
			-	SKID SHOE.			skiu slibe		
BEARINGS:		2 year warranty on	bearings		to control depth of cut.		Factory		
Model No.		ח	escription		Approx Weight		Factory List Price		
Model No.			Ditchers (Body () Duly)	weight	_	LIST FILE		
AD-540-V	Vertical	Rotary Ditcher for 54		511iy)	569	\$	5,295.00		
AD-1000-V		Rotary Ditcher for 10			569		5,295.00		
		· · · · ·	Ditcher (Body O	nly)			,		
AD-540-OS	Left Off	set Rotary Ditcher for			734	\$	7,640.00		
AD-1000-OS	Left Offs	set Rotary Ditcher for	r 1000 PTO		734		7,640.00		
	OP	DER ONE FROM EAG			c	•			
	URL				.5				
			leads (New 5 Bla	ides)					
AD-CHA18		lead 18" – 20" 5 Blad			72	\$	770.00		
AD-CHA26	Cutter H	lead 24" – 26" 5 Blad			109		1,075.00		
			PTO Driveline			— ———————————————————————————————————			
AD-DL6S		6 Spline 540 PTO			56	\$	1,850.00		
AD-DL21S		21 Spline 1000 PTO			56		1,850.00		
AD-DL20S	1-3/4",	20 Spline 1000 PTO			58		1,850.00		
							•		

AMCO PL Effective January 1, 2025

SPECIFICATIONS AND PRICES SUBJECT TO CHANGE WITHOUT NOTICE



AMCO Manufacturing Company P. O. Box 1107, 800 South Industrial Parkway, Yazoo City, MS 39194 USA (800)748-9022 (662)746-4464 Fax (662)746-6825 www.amcomfg.com www.facebook.com/AMCOManufacturingInc



DOMINATOR

STANDARD SPECIFICATIONS

CHAIN CASE:	14" x 10" structural tubing with	BUSTER SHANK:	Standard on all	AMCO Ditchers
	double 80 riveted drive chain that runs in oil bath, Case hardened 16 tooth and 22 tooth drive sprockets.	IDLER SPROCKET:	Adjustable idler drive chain tens	sprocket to maintain ion.
FINISH:	Powder coated	SKID SHOE:	Ratchet jack adj skid shoe to cor	ustable concave htrol depth of cut.
BEARINGS:	2 year warranty on bearings	PARKING STAND:	Two	
CUTTER BLADE	5: 5 heat treated replaceable blades	HITCH:	Cat. II or III three point or quick coup	
BUSTER SHANK BRACKETS:	2" X 3" Steel tubing	TRACTOR HP RANGE:	80–200 Engine	Horsepower
CUTTER HEAD:	Adjustable 24-26" (5-bladed head)	ACCESS:	Top and side of	chain casing
Model No.	Description		Approx Weight (lbs)	Factory List Price
	Body			
AD-1000-D	Heavy-Duty Vertical Rotary Ditcher (1000 PTO only)		850	\$8,880.00
	Includes AD-CHA26 Cutter Head and Bu	uster Shank		
	PTO Driveline			
AD-DL21S	1-3/8", 21 Spline 1000 PTO		56	\$1,850.00
AD-DL20S	1-3/4", 20 Spline 1000 PTO		58	\$1,850.00



NEW! Dominator Vertical Ditcher -The heavy-duty Dominator is a perfect fit for larger horsepower tractors.



NOTE: Hydraulic Dirt Shield is not offered at this time F.O.B. Yazoo City, Mississippi

SPECIFICATIONS AND PRICES SUBJECT TO CHANGE WITHOUT NOTICE



AMCO PL Effective January 1, 2025

AMCO Manufacturing Company P. O. Box 1107, 800 South Industrial Parkway, Yazoo City, MS 39194 USA (800)748–9022 (662)746–4464 Fax (662)746–6825 www.amcomfg.com

PROT	ECT	AMCO's Exclus	ive Beddi -O-Shield® Wa	· · ·	rs		
	-		-Year Bearing W				
SHI		RIGID HEAVY DUTY STANDARI		SQUARE GA	NGS		
GANGS:	regreasa with Pro 18" x 1/ plain bla angle ac	square axle with dual able, triple lip sealed ball bearings itect-O-Shield® washers. One '4" plain blade and one 20" x 1/4" ade per gang . Three position djustments. Grease fitting and	RIGID HITCH: 2 Year Warranty On Bearings! SHANKS:	Heavy duty mast and yoke type. Fits Cat. II and III standard and quick coupler. Heavy duty high clearance fabricated shanks that allow either staggered or opposed gang setting.			
FINISH:	Powder	ards standard equipment.	1 PAIR DEPTH GAUGE WHEELS:		ol bar, includes nd 15" x 6" whee		
	Towaei	coated	GAUGE WILLES.	aujustment a			
Model No		Description	Transport Width	Approximate Engine HP Required (kW)	Approximate Weight (Ibs)	Factory List Price	
RBH6-18	20	6-Row 7"x7"x3/8"x280" Tool Bar Fits row spacing of 36" to 40"	23'4"	135-182 (100-135)	2569	\$ 17,651.00	
		DA-14-0032 Sweep Attachment	254	(100-155)	396	2,517.00	
RBH8-18	20	8-Row 7"x7"x1/2"x344" Tool Bar		176-243	550	2,517.00	
		Fits row spacing of 36" to 42"	28'8"	(130–180)	3841	\$ 23,501.00	
		DA-14-0033 Sweep Attachment		, ,	396	3,328.00	
RBH6-18	20	6-Row 7"x7"x1/2"x344" Tool Bar Fits row spacing of 38" to 40"	28'8"	135-182 (100-135)	3349	\$ 17,651.00	
RBH8-18	20	DA-14-0032 Sweep Attachment 8-Row 7"x7"x3/8"x280" Tool Bar Fits row spacing of 30" to 32"	23'4"	176-243 (130-180)	396 3384	2,517.00 \$ 22,259.00	
		DA-14-0033 Sweep Attachment		(,	396	3,328.00	
		FACTORY LIST PRIC	CE DOES NOT INC	CLUDE ASSEMBLY		, ,	
	OPTIONA						
DA-02-22	14	For 16" (7 Ga.) and 18" (1/4) Plain					
DA-02-24	14	For 20" (1/4) and 22" (1/4) Plain					
DA-02-27		For 20" (1/4) and 22" (1/4) Cutout					
DA-02-28		For 22" (1/4) and 24" (1/4) Plain					
DA-02-29	014	For 22" (1/4) and 24" (1/4) Cutout					
AMCO PL Ef	fective Jan	uary 1, 2025 SPECIFICATIONS AND PRICES S	SUBJECT TO CHA	NGE WITHOUT N		8. Yazoo City, Mississippi	
A	m		AMCO Man , 800 South Indu 48–9022 (662)	•	azoo City, MS		

www.amcomfg.com www.facebook.com/AMCOManufacturingInc

	** *	Featuring a 2- HYDRAULIC HEAVY DU STANDARE	-O-Shield® Was Year Bearing W	shers arranty SQUARE G		
GANGS: FINISH:	regrea with Pr 18" x 1 plain b angle a wear g	square axle with dual sable, triple lip sealed ball bearings rotect-O-Shield® washers. One /4" plain blade and one 20" x 1/4" lade per gang . Three position adjustments. Grease fitting and uards standard equipment. r coated	RIGID HITCH: 2 Year Warranty On Bearings! SHANKS: 1 PAIR DEPTH GAUGE WHEELS:	Fits Cat. II and coupler. Heavy duty his shanks that al opposed gang For 7" x 7" too	ast and yoke typ I III standard and gh clearance fab llow either stagg g setting. ol bar, includes t nd 15" x 6" whee	l quick ricated ered or urnbuckle
Model No).	Description	Transport Width	Approximate Engine HP Required (KW)	Approximate Weight Ibs	Factory List Price
FBH6-18		6–Row 7"x7"x3/8"x264" Tool Bar Fits row spacing of 38" to 40" DA–14–0036 Sweep Attachment	16'0"	135-182 (100-135)	3557 396	\$ 27,953.00 2,568.00
FBH8-18		8-Row 7"x7"x1/2"x346" Tool Bar Fits row spacing of 36", 40" & 42" DA-14-0037 Sweep Attachment	20'0"	176-243 (130-180)	3896 528	33,647.00 3,385.00
		FACTORY LIST PRIC	E DOES NOT INCL	UDE ASSEMBLY		
		Note: See page 28 for optional blades in lieu of standard				
AMCO PL Ef	fective Ja	nuary 1, 2025 SPECIFICATIONS AND PRICES S	SUBJECT TO CHAN	GE WITHOUT N		. Yazoo City, Mississippi
F	n	P. O. Box 1107, (800)7	AMCO Manu , 800 South Indust 48-9022 (662)7	facturing Con trial Parkway, Ya 746–4464 Fax amcomfg.com	1pany azoo City, MS 3 (662)746-682	

	1	With Protect	-O-Shield® W	ashers		
SHIELD		Featuring a 2-	Year Bearing Wa	rantv		
]	HYDRAULIC HEAVY	č		5	
lodel No.		Description Transport Engine HP	Minimum	Approx Weight LBS	Factory List Price	
3831-101	31' 7"x7"x3/8" Fo	olding Toolbar	16'/8'	250	3000	\$ 19,795.00
Fits row spacing of 30" fo		of 30" for 12 row				
	-	30" to 36" for 10 row				
3841-101	41' 7"x7"x3/8" Fo	-	22'/8'	275	3550	\$ 21,315.00
	Fits row spacing	of 36" – 40"				
	for 10 & 12 row					
2 PAIR OF (GAUGE WHEEL AS	SEMBLIES AND TIRES A	RE INCLUDED IN	THE FACTORY	LIST PRICE FOR	THE BELOW KIT
	-		/2" HEAVY DUTY	1		
20	DA-02-2314	GANG ASSEMBLY 18" 8		S	3173	\$ 27,677.00
5	DA-01-0154	WEAR GUARDS (2 ROW		ar Warranty		
9	DA-01-0155	DUAL GANG FRAME	On	Bearings!		
1	DA-01-0156	SHORT GANG FRAME				
1	DA-01-0157	LONG GANG FRAME				
1	DA-01-0115	BOX OF U-BOLTS & FA				
5	DA-01-0136	SCRAPERS (SET OF 4 F				
2	AL-20-0004	15" X 5", 5-HOLE WHE				
			2" HEAVY DUT			
24	DA-02-2314	GANG ASSEMBLY 18" &		-	3965	\$ 34,487.00
6	DA-01-0154	WEAR GUARDS (2 ROW	·	ar Warranty		
11	DA-01-0155	DUAL GANG FRAME	On	Bearings!		
1	DA-01-0156	SHORT GANG FRAME				
1	DA-01-0157	LONG GANG FRAME	CTENERC			
1	DA-01-0116	BOX OF U-BOLTS & FA				
6	DA-01-0136	SCRAPERS (SET OF 4 F				
4	AL-20-0004	15" X 5", 5-HOLE WHE	EL WITH 9.5L TIRE			
		OPTIONAL BLAD	DE SIZES			
A-02-2214	For 16" (7 Ga.) ar	d 18" (1/4) Plain				
A-02-2414	For 20" (1/4) and	22" (1/4) Plain				
A-02-2714	For 20" (1/4) and					
A-02-2814	For 22" (1/4) and					
A-02-2914	For 22" (1/4) and	24" (1/4) Cutout				
ACO PL Effectiv	e January 1, 2025					3. Yazoo City, Mississ
	nco	P. O. Box 1107	AMCO Man	ufacturing Cor strial Parkway, Y	npany	39194 USA

Shie		Featuring a 2-Year Bearing Warranty GAUGE WHEEL ASSEMBLIES AND TIRES ARE INCLUDED	Total	Factory
\sim		IN THE FACTORY LIST PRICE	Weight	List
leq'd	Part No.	Description	lbs	Price
		<u>8-ROW 1-1/2" HEAVY DUTY KITS</u>	2586	\$ 20,869.00
16	DA-02-2314	GANG ASSEMBLY 18"&20" PLAIN BLADES		
4	DA-01-0154	WEAR GUARDS (2-ROW SET) 2 Year Warranty		
7	DA-01-0155	DUAL GANG FRAME On Bearings!		
1	DA-01-0156	SHORT GANG FRAME		
1	DA-01-0157	LONG GANG FRAME		
1	DA-01-0114	BOX OF U-BOLTS & FASTENERS		
4	DA-01-0136	SCRAPERS (SET OF 4 FOR 2 ROWS)		
20		10-ROW 1-1/2" HEAVY DUTY KITS	3173	\$ 26,011.00
20	DA-02-2314	GANG ASSEMBLY 18"&20" PLAIN BLADES		
5 9	DA-01-0154	WEAR GUARDS (2–ROW SET) 2 Year Warranty		
9	DA-01-0155	DUAL GANG FRAME On Bearings! SHORT GANG FRAME		
1	DA-01-0156			
1	DA-01-0137	BOX OF U-BOLTS & FASTENERS		
5	DA-01-0136	SCRAPERS (SET OF 4 FOR 2 ROWS)		
		12-ROW 1-1/2" HEAVY DUTY KITS	3965	\$ 31,143.00
24	DA-02-2314	GANG ASSEMBLY 18"&20" PLAIN BLADES		
6	DA-01-0154	WEAR GUARDS (2-ROW SET) 2 Year Warranty		
11	DA-01-0155	DUAL GANG FRAME On Bearings!		
1	DA-01-0156	SHORT GANG FRAME		
1	DA-01-0157	LONG GANG FRAME		
1	DA-01-0116	BOX OF U-BOLTS & FASTENERS		
6	DA-01-0136	SCRAPERS (SET OF 4 FOR 2 ROWS)		
32	DA-02-2314	<u>16-ROW 1-1/2" HEAVY DUTY KITS</u> GANG ASSEMBLY 18"&20" PLAIN BLADES	5172	\$ 41,265.00
8	DA-01-0154	WEAR GUARDS (2-ROW SET) 2 Year Warranty		
15	DA-01-0155	DUAL GANG FRAME On Bearings!		
1	DA-01-0156	SHORT GANG FRAME		
1	DA-01-0157	LONG GANG FRAME		
1	DA-01-0153	BOX OF U-BOLTS & FASTENERS		
8	DA-01-0136	SCRAPERS (SET OF 4 FOR 2 ROWS)		



AMCO Manufacturing Company P. O. Box 1107, 800 South Industrial Parkway, Yazoo City, MS 39194 USA (800)748–9022 (662)746–4464 Fax (662)746–6825 www.amcomfg.com

MISCELLANEOUS TOOL BAR AND HIPPER EQUIPMENT

With Protect-O-Shield® Washers

Featuring a 2-Year Bearing Warranty

Part No.	Description	Total Weight Ibs	Factory List Price
	<u>A-FRAMES</u>		
DE-01-0020	Complete "A" Frame for use on 7"x7" tool bar	158	\$ 1,250.00
DA-01-0096	Complete "A" Frame (hydraulic) for use on 7"x7" tool bar	334	2,585.00
DE-01-0104	Complete "A" Frame for use on 4"x7" tool bar. Accepts Cat II or III three point hitch or quick coupler	150	1,315.00
	MISCELLANEOUS		
DA-01-0136	Scrapers (Set of 4 for 2 rows)	14	180.00
DA-01-0154	Wear Guards (Set = 2 rows) $(3/4)$ "	11	78.00
	INDIVIDUAL HIGH CLEARANCE HIPPER SHANKS (Gangs not included)		
DA-01-0155	Combination Long and Short Gang Frame (3/4)"	86	620.00
DA-01-0156	Fabricated Short Gang Frame (3/4)"	40	361.00
DA-01-0157	Fabricated Long Gang Frame (3/4)"	71	432.00
	(Above Gang Frames for 4"x7" or 7"x7" Tool Bar)		
	(U-Bolts and Fasteners must be ordered separately)		
DA-01-0110	Hold Down Kit for AMCO Hydraulic Hippers	42	315.00
AMCO PL Effective Ja	nuary 1, 2025 SPECIFICATIONS AND PRICES SUBJECT TO CHANGE WITHOUT NOT		azoo City, Mississippi
NA	AMCO Manufacturing Compa P. O. Box 1107, 800 South Industrial Parkway, Yazo (800)748-9022 (662)746-4464 Fax (6 www.amcomfg.com www.facebook.com/AMCOManufacturing	any 50 City, MS 39 62)746-6825	194 USA

	BEDDING HIPPERS U-BOLTS AND WEAR GUARD BUNDLES OPTIONAL BLADE SIZES	
Mou Part No.	nting Harware consits of U-Bolts & 7/8" Locknuts for 1–1/2" Axle – 7" x 7" Tool Bar Description	* Factory List Price
DA-01-0139	For expanding 2-row	\$ 195.00
DA-01-0113	6-row Unit	579.00
DA-01-0114	8-row Unit	736.00
DA-01-0115	10-row Unit	888.00
DA-01-0116	12-row Unit	1030.00
		_
DA-01-0111	Wear guards for expanding 2 rows	80.00
DA-01-0125	FWFP (includes (1) L.H. & (1) R.H. Wear Guard, U–Bolts & Fasteners)	185.00
	OPTIONAL BLADE SIZES	
DA-02-2414 Fo DA-02-2714 Fo DA-02-2814 Fo	rr 16" (7 Ga.) and 18" (1/4) Plain rr 20" (1/4) and 22" (1/4) Plain rr 20" (1/4) and 22" (1/4) Cutout rr 22" (1/4) and 24" (1/4) Plain rr 22" (1/4) and 24" (1/4) Cutout	
AMCO PL Effective Ja	nuary 1, 2025 F.O.B. SPECIFICATIONS AND PRICES SUBJECT TO CHANGE WITHOUT NOTICE	Yazoo City, Mississippi
A	AMCO Manufacturing Company P. O. Box 1107, 800 South Industrial Parkway, Yazoo City, MS 39 (800)748-9022 (662)746-4464 Fax (662)746-6825 www.amcomfg.com www.facebook.com/AMCOManufacturingInc -28-	



Z-BLADE

MODEL "Z" STANDARD SPECIFICATIONS

BLADES:	1/2" X 6" high carbon, heat-treated blades are reversible and replaceable	FINISH:	Powder-coated
нітсн:	Fits category II or III hitches. Is quick-hitch compatible	DEPTH ADJUSTMENT:	Tall side pand with manual depth adjustment
SKID PLATES:	3" wide x 3/8" thick; replaceable	MAIN FRAME:	4" x 4" x 3/8" square tubing

		Max Engine	Approximate	Factory
Model No.	Working Width	Horsepower	Weight (lbs)	List Price
Z8	8'	90	1025	\$ 3,830.00
Z10	10'	100	1195	4,390.00
Z12	12'	110	1460	5,532.00
Z14	14'	120	1630	5,710.00



Yazoo City, MS | 800-748-9022





- > Available in 8', 10', 12', and 14' working widths
- > Features dual-edged, replaceable cutting blades
- Standard 3-point hitch fits category II or III hitches and is quick-hitch compatible
- > Tall side pans with depth adjustment; replaceable skid plates

A versatile grader blade for road maintenance and ag operations.

AMCO PL Effective January 1, 2025

SPECIFICATIONS AND PRICES SUBJECT TO CHANGE WITHOUT NOTICE



AMCO Manufacturing Company P. O. Box 1107, 800 South Industrial Parkway, Yazoo City, MS 39194 USA (800)748-9022 (662)746-4464 Fax (662)746-6825 www.amcomfg.com

F.O.B. Yazoo City, Mississippi

	Featuring a 2-Year Bearing Warranty								
Shield	RIGID HE	STANDAR	Y 1-1/2" S D SPECIFICATI s in Parentheses	ONS	NGS				
	1/2" Square		BEARINGS: 2 Year Warrant On Bearings	y	/2" Sq. Bore Regreas	able			
BLADES: 22" x 1/4" PlainSHANKS: (2) Fabricated Short Gang Frame			TOOL BAR AND	HITCH: A-F	rame accepts Cat. II o It Hitch or Quick Cou				
Parking Stand: Two			FINISH:		inted on a 7" x 4" x 1 der coated	/4" bar			
		No. of	Disc Size	Engine	Approximate	Factory			
Model No.	Description	Discs	and Type	HP (kW)	Weight	List			
WFP110	2 gang frames on a								
	7" x 4" 1/4" bar 110" long	2	22" Plain x 1/4"	41-81 (30-60)	626	\$ 4,770.00			
WFP1 80	2 gange frames on a								
	OPTIONAL EQUIPMEN	I							
	For 24" Plain Blades, 1–1/2" sq.	. Axle, Add p	er unit			Add 35.00			
AMCO PL Effectiv	re January 1, 2025 SPECIFICATIONS AN	D PRICES SU	JBJECT TO CHAN	GE WITHOUT N		oo City, Mississippi			
	ПСО Р. О.	(800)74	800 South Indust 8–9022 (662)7	46-4464 Fax	azoo City, MS 3919 ((662)746-6825	94 USA			

PROTEST	(MCO'S	Border			
		turing a $2-Y$				
SHIELD		AVY DUTY STANDARD		SQUARE GA	NGS	
BLADES: 26" ; 24" SPACING: 9 in SHANKS: Heav shar GANG ANGLE: Adju	/2" Square, high carbon cold ro x 5/16" Cutout blade on inside wit x 1/4" & 22" x 1/4" diminishing ches (229mm) Fabricated steel vy duty high clearance fabricate hks (straight) ustable gangs – three position a der Coated	th g blades spacer spools ed	BEARINGS: 2 Year Warrant On Bearings HITCH: PARKING STA MAIN FRAME:	y bore regr ! mounted A-Frame Point Hite Mounted .ND: Two	D-Shield®, heavy dut easable triple ball ty , with zerk guards & accepts Cat. II or III ch or Quick Coupler on a 4" x 7" x 1/4" t 1/4" dual bars 81" lo	pe toggle wear guards Three par
		No. of	Disc Size	Engine	Approximate	Factory
Model No.	Description	Discs	and Type	HP (kW)	Weight	List
BP-6	2 gang frames on a 4" x 7" 1/4" dual bars 81" long	6	diminishing 26", 24", 22"	41-81 (30-60)	721	7,915.00
						
AMCO PL Effective	January 1, 2025 SPECIFICATIONS AI	ND PRICES SUBJ	ECT TO CHAN	GE WITHOUT N		oo City, Mississip
A	NCO P. C	. Box 1107, 80 (800)748-	0 South Indust 9022 (662)7 <u>www.a</u>		azoo City, MS 3919 (662)746-6825	94 USA

	AM	ICO's Piv	vot/Til	e Plow			
	× v	/ith Protect-C	•				
		turing a 2-Ye					
RIGID HEAVY DUTY 1-1/2" SQUARE GANGS STANDARD SPECIFICATIONS (Metrics in Parentheses)							
BLADES: 24" two SPACING: 9 in SHANKS: Hea sha GANG ANGLE: Adju	/2" Square, high carbon cold ro x 1/4" (6mm) Cutout blade on insi 24" x 1/4" Plain blades on outs the (229mm) Fabricated steel wy duty high clearance fabricated nks (angled) ustable gangs – three position a vder Coated	ide & side spacer spools ed	BEARINGS: 2 Year Warrant On Bearings HITCH: PARKING STA MAIN FRAME	y bore regr mounted A-Frame Point Hite Mounted	D-Shield®, heavy dut reasable triple ball ty , with zerk guards & accepts Cat. II or III ch or Quick Coupler on a 4" x 7" x 1/4" t 1/4" dual bars 81" lo	pe toggle wear guards Three par	
		No. of	Disc Size	Engine	Approximate	Factory	
Model No.	Description	Discs	and Type	HP (kW)	Weight	List	
PTP-624	2 gang frames on a 4" x 7" 1/4" dual bars 81" long	6	24" x 1/4"	41-81 (30-60)	721	7,915.00	
				4			
AMCO PL Effective	e January 1, 2025 SPECIFICATIONS AI				OTICE	oo City, Mississipp	
A	nco P. C	. Box 1107, 800) South Indus 9022 (662)7		1pany azoo City, MS 3919 (662)746-6825	94 USA	
		www		<u>n/AMCOManufa</u>	<u>icturingInc</u>		